How Access Programs Can Improve Clinician Capacity to Manage Bipolar Disorder

Grace Masters

MD/PhD Candidate Clinical and Population Health Research (CPHR) Program UMass Medical School Mentor: Dr. Nancy Byatt

June 8, 2021







Bipolar disorder disproportionately affects perinatal women

Pooled prevalence of bipolar disorder in all perinatal women

Studies included	Pooled prevalence (%)		95% CI	Heterogeneity index (I ²)	
All studies (n = 11)		2.6		1.2 – 4.5	92%

Pooled prevalence of bipolar disorder in all perinatal women

Studies included	Pooled prevalence (%)	95% CI	Heterogeneity index (I ²)
All studies (n = 11)	2.6	1.2 – 4.5	92%

Pooled prevalence of <u>mood episodes</u> in perinatal women WITHOUT history of psychiatric illness

Studies included	Pooled prevalence (%)		95% CI	Heterogeneity index (I ²)	
Any episode (n = 10)		20.1		16.0 - 24.5	91%

Pooled prevalence of bipolar disorder in perinatal women was 2.6%

Studies included	Pooled prevalence (%)	95% CI	Heterogeneity index (I ²)
All studies (n = 11)	2.6	1.2 – 4.5	92%

Pooled prevalence of <u>mood episodes</u> in perinatal women WITHOUT history of psychiatric illness

Studies included	Pooled prevalence (%)	95% CI	Heterogeneity index (I ²)			
Any episode (n = 10)	20.1	16.0 – 24.5	91%			
11.1 - 45.6%						
Depressive episodes	Нуро	manic/manic/m	iixed episodes			

Pooled prevalence of bipolar disorder in perinatal women was 2.6%

Studies included	Pooled prevalence (%)	95% Cl	Heterogeneity index (I ²)
All studies (n = 11)	2.6	1.2 – 4.5	92%

Pooled prevalence of <u>mood episodes</u> in perinatal women WITHOUT history of psychiatric illness

Studies included	Pooled prevalence (%)	95% CI	Heterogeneity index (I ²)
Any episode (n = 10)	20.1	16.0 – 24.5	91%

Pooled prevalence of <u>mood episodes</u> in perinatal women WITH a history of a mood disorder

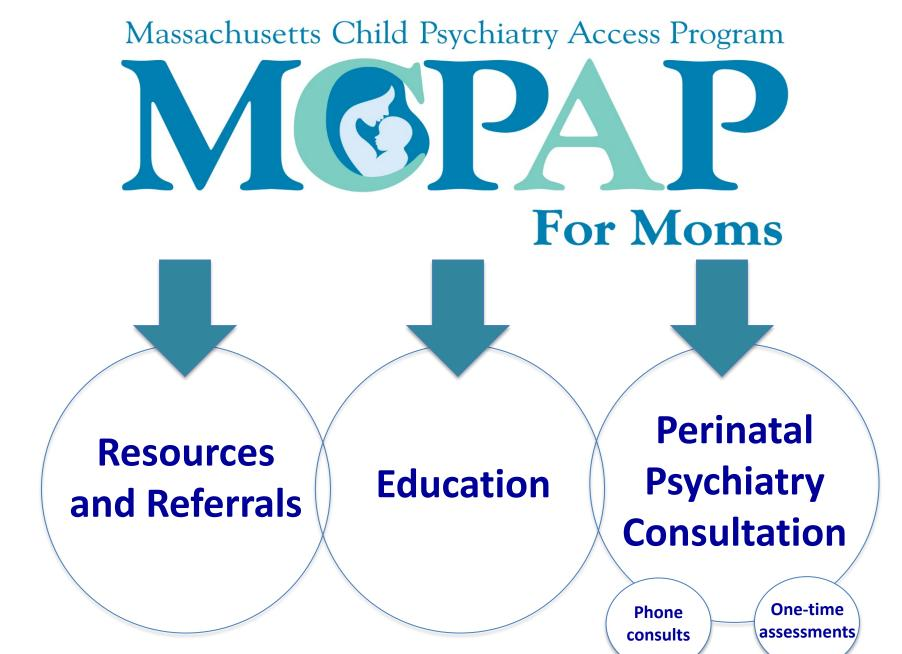
Studies included	Pooled prevalence (%)			95% CI	Heterogeneity index (I ²)
Any episode (n = 7)		54.9		39.2 – 70.2	89%

Bipolar disorder disproportionately affects perinatal individuals

Assessment and treatment for BD are complicated

Wide gaps in access to MH care, especially for bipolar disorder

Solutions including helping front-line clinicians to address mental health in the obstetric setting



Adapted from: Byatt N, Straus J, Stopa A, et al. (2018) Massachusetts Child Psychiatry Access Program for Moms: Utilization and Quality Assessment

<u>Question</u>: What are the attitudes of obstetric professionals towards incorporating BD into their care? How might MCPAP for Moms affect them?

Aim

Elucidate how MCPAP for Moms impacts attitudes towards management of bipolar disorder in the perinatal period, and specify clinician-level barriers and facilitators, and recommendations to improving management

Qualitative analyses

Focus groups (3) with obstetric professionals (**n** = **31**) were conducted to discuss experiences, barriers, facilitators, and solutions to caring for perinatal individuals with BD

- Obstetric professionals = physicians, midwives, nurses, support staff
- Professionals could have exposure to MCPAP for Moms (n = 24) or no exposure (n = 7), to examine how this affected their responses

A modified grounded theory was used to analyze qualitative data and identify themes

- Coding and consensus completed by two independent researchers
- Themes were also examined across exposure levels for associations

Obstetric professional participants

	No exposure (n = 7)	MCPAP for Moms exposure (n = 24)
Screen for bipolar disorder	2 (29%)	17 (74%)

"I do [think managing BD is part of our role]...in conjunction with psychiatry and other support services... it's a multidisciplinary treatment, right? You need therapists, social workers, psychiatrists, OBs...we could all work together."

- Provider exposed to MCPAP for Moms

Quotes is slightly modified (brackets) to help contextualize response to interview probe or another participant's comment.

- Participants with exposure to MCPAP for Moms perceive their patients as willing to be treated for BD by their obstetric clinicians and will talk about their mental health
- Screening is occurring sporadically in places without Access
 Program exposure. Without adequate support, participants report
 seeing no point in screening

"Why screen for something that we can't do anything about?"

- Provider not exposed to MCPAP for Moms

- Participants with exposure to MCPAP for Moms perceive their patients as willing to be treated for BD by their obstetric clinicians and will talk about their mental health
- Screening is occurring sporadically in places without Access
 Program exposure. Without adequate support, participants report
 seeing no point in screening
- Patient assessment is one of the most challenging parts in addressing BD in perinatal patients for all obstetric clinicians
- With appropriate support, clinician participants can be comfortable in treating patients with medications for BD

"I'm a lot less scared to prescribe medications than I was probably four years ago because I see [that] the benefit outweighs the risks. So, I won't start somebody on a bipolar medication if I think they're bipolar. But if they've been on it and I call and I talk to [a MCPAP psychiatrist] and we [talk through] the case and they think it's appropriate, then I will happily prescribe it."

- Provider exposed to MCPAP for Moms

Quotes is slightly modified (brackets) to help contextualize response to interview probe or another participant's comment.

<u>Thematic group 2:</u> Systemic factors affect obstetric professionals' ability to address BD in the obstetric setting

Formal education about BD in perinatal patients is lacking.
 Exposure to continuing education can help

<u>Thematic group 2:</u> Systemic factors affect obstetric professionals' ability to address BD in the obstetric setting

"I've certainly been to enough lectures now where the topic is untreated depression [and] here's all the bad things that could happen. So, it used to be no medications is best and we're going to take people off of their antidepressants. And it's certainly not [best]. I feel like we have a different mentality about that."

- Provider exposed to MCPAP for Moms

Quotes is slightly modified (brackets) to help contextualize response to interview probe or another participant's comment.

Thematic group 2: Systemic factors affect obstetric professionals' ability to address BD in the obstetric setting

Formal education about BD in perinatal patients is lacking. Exposure to continuing education can help

There are few mental health clinicians nationwide. Access Programs and collaboration with other professionals that have specialized mental health training can help to fill some of these gaps

Coordination of care with outside psychiatric professionals remains a challenge for all participants, regardless of exposure

<u>Thematic group 2:</u> Systemic factors affect obstetric professionals' ability to address BD in the obstetric setting

"I would tell the residents that pregnancy's the only condition in medicine that you get to freely discriminate against. So, all these doctors just drop the ball and run when they see a pregnant patient. I'm talking about from the first pregnancy test...including your dentist."

- Provider exposed to MCPAP for Moms

<u>Thematic group 3:</u> Recommendations for integrating the treatment of BD into the obstetric setting

 Obstetric professional comfort and competency in managing perinatal BD may be increased with educational efforts and easily accessible resources

 Incorporation of the management of BD in the obstetric setting may be further facilitated by recommending efficient ways to integrate practices into existing workflows

Employment of integrated care models and other innovative care delivery methods for patients and babies

Intro

Obstetric professionals are willing to provide mental health care to patients with BD with adequate support

- MCPAP for Moms may be able to help providers feel comfortable in treating perinatal patients with BD.
- Help to bridge gaps in care that exist in the community

<u>Question</u>: Does MCPAP for Moms utilization build capacity of clinicians to address BD? Does type of service used influence these outcomes?

Aim

Characterize the extent to which MCPAP for Moms builds obstetric clinician capacity to address bipolar disorder

Longitudinal analyses of MCPAP for Moms encounter data

Longitudinal negative binomial models were used to examine the association between increased utilization of MCPAP for Moms and provider capacity

- Estimates incidence rate ratios (IRR)
- **Exposure**: utilization of MCPAP for Moms (July 2014 June 2020)
 - Resource and referral encounters
 - Clinical consultations front-line providers
 - One-time assessments with patients

Clinician Perspectives M4M Utilization Discussion Massachusetts Child Psychiatry Access Program **For Moms** Perinatal **Resources**

and Referrals

Education

Psychiatry Consultation

Phone consults One-time assessments

Adapted from: Byatt N, Straus J, Stopa A, et al. (2018) Massachusetts Child Psychiatry Access Program for Moms: Utilization and Qualit Assessment

Longitudinal analyses of MCPAP for Moms encounter data

Longitudinal negative binomial models were used to examine the association between increased utilization of MCPAP for Moms and provider capacity

- Estimates incidence rate ratios (IRR)
- **Exposure**: utilization of MCPAP for Moms (July 2014 June 2020)
 - Resource and referral encounters
 - Clinical consultations front-line providers
 - One-time assessments with patients
- **Outcomes**: Increasing rate and complexity of the patients a provider directly treats
 - Treatment overall
 - Treatment of unipolar depression (not increased complexity)
 - Treatment of bipolar disorder (increased complexity)

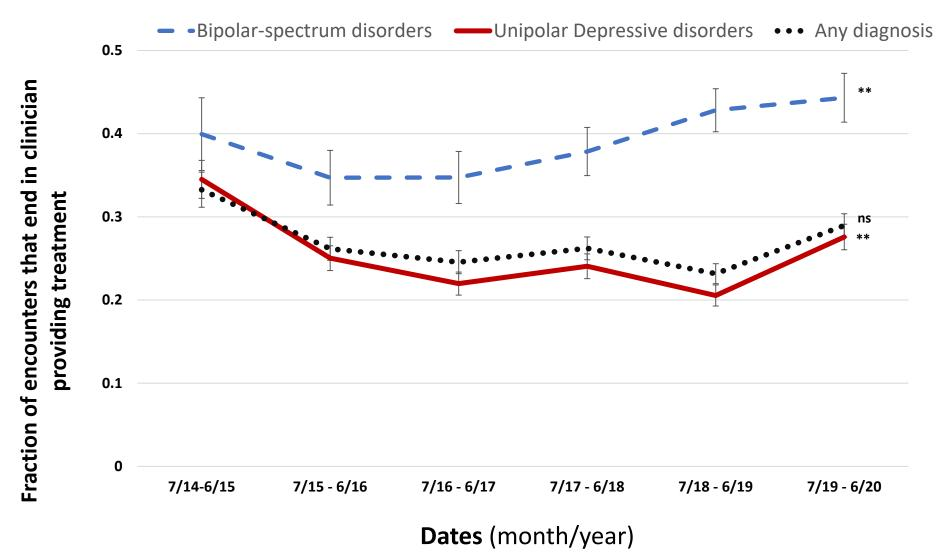
Exploratory **group-based trajectory models** were used to determine if subgroups of provider utilization patterns existed and associated outcomes.

Providers that utilized MCPAP for Moms (n = 1,006)

Physician	59.9%
Midwife	20.4%
Nurse Practitioner/ Physician Assistant	18.5%
Other	1.2%

Masters GA, Yuan Y, Li N, et al. Improving front-line clinician capacity to address bipolar disorder among perinatal individuals: a longitudinal analysis of the Massachusetts Child Psychiatry Access Program (MCPAP) for Moms. *Under Review*.

Clinicians are increasingly providing direct mental health treatment to patients with BD after encounters

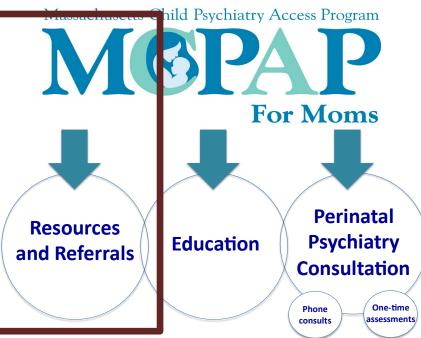


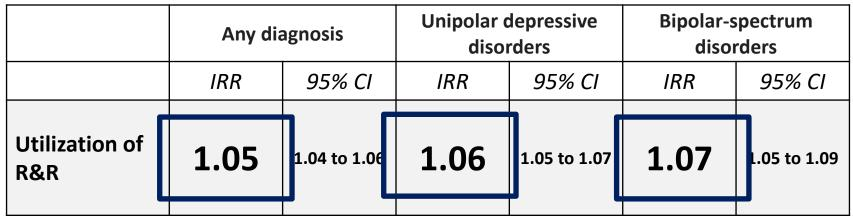
Masters GA, Yuan Y, Li N, et al. Improving front-line clinician capacity to address bipolar disorder among perinatal individuals: a longitudinal analysis of the Massachusetts Child Psychiatry Access Program (MCPAP) for Moms. Under Review.

**p<0.01 based on trend, error bars represent standard error Analysis includes prescribers only (physicians, NPs, PAs) 18







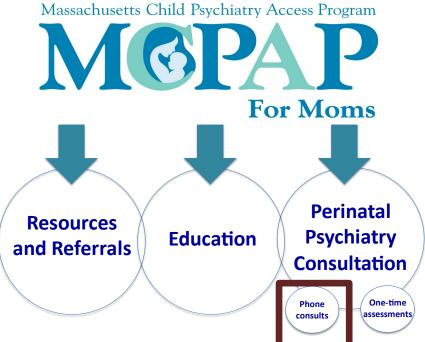


Masters GA, Yuan Y, Li N, et al. Improving front-line clinician capacity to address bipolar disorder among perinatal individuals: a longitudinal analysis of the Massachusetts Child Psychiatry Access Program (MCPAP) for Moms. *Under Review*.

Also controlling for time elapsed and rural community

IRR = Incidence Rate Ratio, derived from longitudinal negative binomial regressions 19 Analysis includes prescribers only (physicians, NPs, PAs) Increased utilization of phone consults was significantly associated with the rates at which clinicians provided direct mental healthcare for any diagnosis Massachusetts Child Psychiatry Access Program

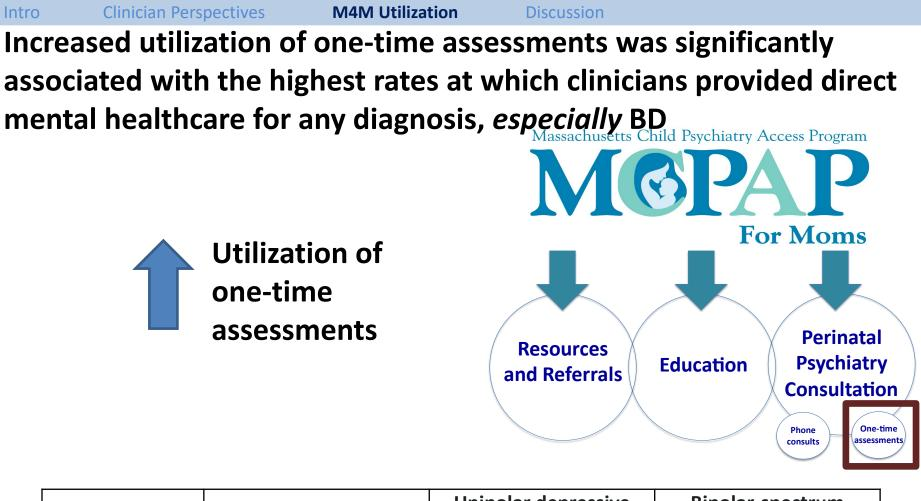
> Utilization of phone consultations



	Any diagnosis		Any diagnosis Unipolar depressive disorders		Bipolar-spectrum disorders	
	IRR	95% CI	IRR	95% CI	IRR	95% CI
Utilization of phone consults	1.30	1.28 to 1.33	1.31	1.28 to 1.34	1.25	1.20 to 1.29

Masters GA, Yuan Y, Li N, et al. Improving front-line clinician capacity to address bipolar disorder among perinatal individuals: a longitudinal analysis of the Massachusetts Child Psychiatry Access Program (MCPAP) for Moms. *Under Review*.

Also controlling for time elapsed and rural community IRR = Incidence Rate Ratio, derived from longitudinal negative binomial regressions 20 Analysis includes prescribers only (physicians, NPs, PAs)



	R					Bipolar-spectrum disorders	
	1/1	95% CI	IRR 95% CI		IRR	95% CI	
Utilization of one-time 1. consults	70	1.60 to 1.81	1.66	1.53 to 1.79	2.12	1.86 to 2.41	

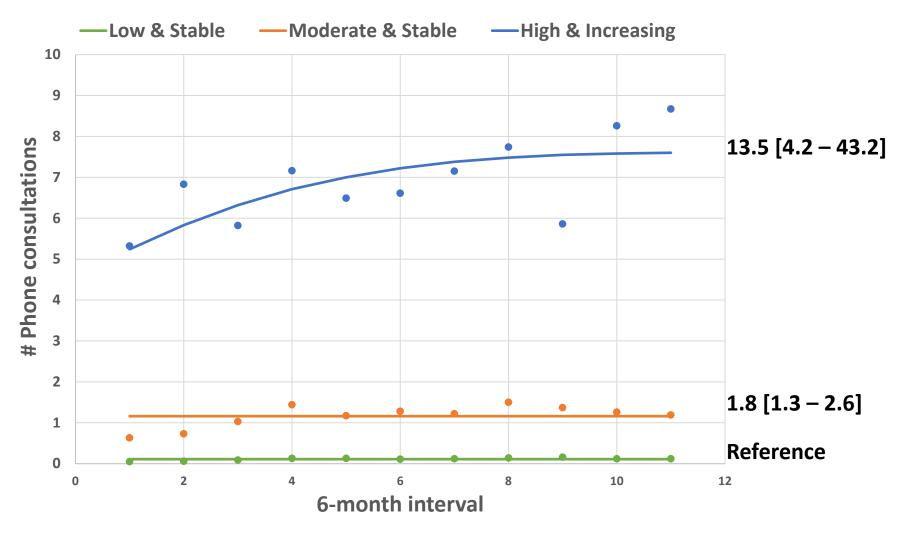
Masters GA, Yuan Y, Li N, et al. Improving front-line clinician capacity to address bipolar disorder among perinatal individuals: a longitudinal analysis of the Massachusetts Child Psychiatry Access Program (MCPAP) for Moms. *Under Review*.

Also controlling for time elapsed and rural community

IRR = Incidence Rate Ratio, derived from longitudinal negative binomial regressions 21 Analysis includes prescribers only (physicians, NPs, PAs)

Provider sub-group utilization

IRR [95% CI] of group, for providers treating BD



Masters GA, Yuan Y, Li N, et al. Improving front-line clinician capacity to address bipolar disorder among perinatal individuals: a longitudinal analysis of the Massachusetts Child Psychiatry Access Program (MCPAP) for Moms. Under Review.

Utilization of MCPAP for Moms is associated with clinicians providing more direct mental health care to their patients, including those with complex illnesses like BD

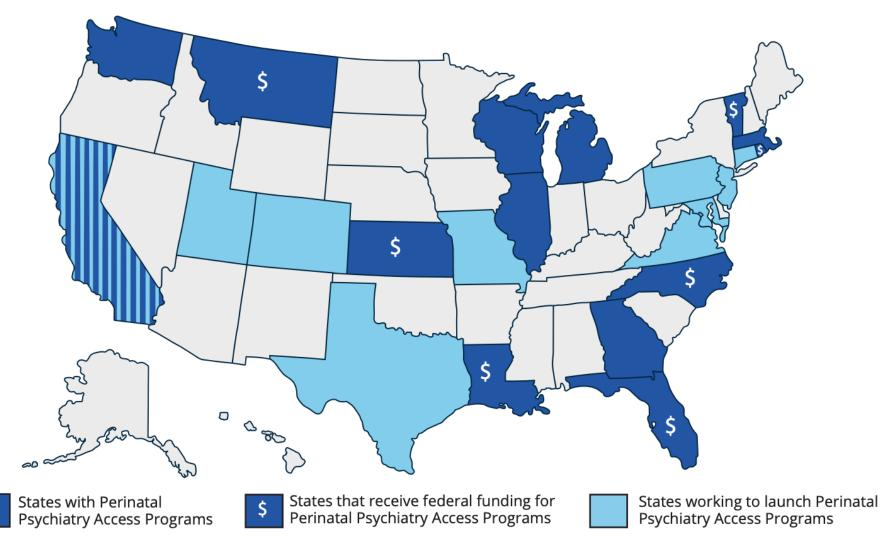
- One-time assessments may be the most capacity building
- Sub-groups and associated utilization may influence the degree to which utilization affects provider capacity

IntroAim 1Aim 2Aim 3Discussion

Implications of this work

- Evidence for the Access Program model to help clinicians care for patients with BD
 - Clinicians are willing to address BD with support
 - Utilization and association with changes in provider capacity may depend on the types of services used
 - Rural communities are especially benefited
 - Important point for emerging programs to consider

IntroAim 1Aim 2Aim 3DiscussionMay inform ongoing development &
refinement of other Access Programs



Intro Aim 1 Aim 2 Aim 3 Discussion

Strengths of this work

- Contributions to an understudied area and population
- Mixed methods yields rich quantitative and qualitative data
- Early evidence for the Access Program model in time for other programs to build upon

IntroAim 1Aim 2Aim 3Discussion

Limitations of this work

- Limited studies with which to estimate rates of BD and mood episodes
- Perspectives of participants were racially and ethnically homogenous
- Analyses stem from one Access Program
- Formal link to patient outcomes is still unclear

Future directions

- Research should make a concerted effort to include bipolar disorder
- Emphasis on health equity and addressing structural determinants affecting access to care
- Examine for associations in other illnesses
- Work to further elucidate the mechanisms by which Access Programs work and best serve patients

Acknowledgments

Lifeline4Moms Team

Dr. Nancy Byatt

Linda Brenckle

Melissa Maslin

Robyn Leonard

Katie Cooper

Gina Asipenko

Dr. Smita Carroll

Lauren Dutille

Linda Harrington

Carolyn Friedhoff

Jeanmarie Morey

Dee Logan

Mary Beauregard

Josephine Boateng

Dr. Aaron Bergman

Lulu Xu

Padma Sankaran

Esther Boama-Nyarko

MCPAP for Moms Team Dr. John Straus Dr. Tiffany Moore Simas Liz Spinosa Sarah Rosadini Dr. Uruj Haider Dr. Leena Mittal Dr. Wendy Marsh Dr. Valerie Sharpe

Dr. Polina Teslyar Asha Janay Gina Kelleher **Beth McGinn**

Rutgers SPH team

Dr. Tom Mackie Ana Schaefer



Funding UMMS CCTS TL1 CDC Perigee Fund

UMassMed MSTP




References

- 1. Kessler RC, Berglund P, Demler O, Jin R, Merikangas KR, Walters EE. Lifetime prevalence and age-ofonset distributions of DSM-IV disorders in the National Comorbidity Survey Replication. Archives of general psychiatry. 2005;62(6):593-602.
- 2. Rusner M, Berg M, Begley C. Bipolar disorder in pregnancy and childbirth: a systematic review of outcomes. BMC pregnancy and childbirth. 2016;16(1):331.
- 3. Kozhimannil KB, Trinacty CM, Busch AB, Huskamp HA, Adams AS. Racial and ethnic disparities in postpartum depression care among low-income women. Psychiatr Serv. 2011;62(6):619-625.
- Viguera AC, Whitfield T, Baldessarini RJ, et al. Risk of recurrence in women with bipolar disorder during pregnancy: prospective study of mood stabilizer discontinuation. Am J Psychiatry. 2007;164(12):1817-1824; quiz 1923.
- 5. Davis NL, Smoots, A. N., Goodman, D.G. Pregnancy-related deaths: Data from 14 U.S. maternal mortality review committees, 2008-2017. Atlanta, GA: Centers for Disease Control and Prevention, U.S. Department of Health and Human Services;2019.
- 6. Jones A. Help Seeking in the Perinatal Period: A Review of Barriers and Facilitators. Soc Work Public Health. 2019;34(7):596-605.
- 7. Byatt N, Biebel K, Moore Simas TA, et al. Improving perinatal depression care: the Massachusetts Child Psychiatry Access Project for Moms. General hospital psychiatry. 2016;40:12-17.
- 8. Byatt N, Straus J, Stopa A, Biebel K, Mittal L, T MS. Massachusetts child psychiatry access program (MCPAP) for moms: Utilization and quality assessment. Obstet Gynecol. 2018;132(2):345-353.
- 9. Negative Binomial Regression | Stata annotated output. UCLA: Statistical Consulting Group. https://stats.idre.ucla.edu/stata/output/negative-binomial-regression/. Accessed2021.
- 10. Nagin DS, Odgers CL. Group-Based Trajectory Modeling in Clinical Research. Annual Review of Clinical Psychology. 2010;6(1):109-138.
- 11. Barendregt JJ, Doi SA, Lee YY et al. (2013) Meta-analysis of prevalence. *J Epidemiol Community Health.*

References

- 12. ACOG Committee Opinion No. 757: Screening for Perinatal Depression. (2018). Obstetrics and Gynecology, 132(5), e208-e212.
- 13. Gavin, N.I., Gaynes, B.N., Lohr, K.N., Meltzer-Brody, S., Gartlehner, G., & Swinson, T. (2005). Perinatal depression: A systematic review of prevalence and incidence. Obstetrics and Gynecology, 106(5 Pt 1), 1071-1083.
- 14. Fawcett, E.J., Fairbrother, N., Cox, M.L., White, I.R., & Fawcett, J.M. (2019). The prevalence of anxiety disorders during pregnancy and the postpartum period: A multivariate bayesian metaanalysis. The Journal of Clinical Psychiatry, 80(4).
- 15. Byatt, N., Levin, L.L., Ziedonis, D., Moore Simas, T.A., & Allison, J. (2015). Enhancing participation in depression care in outpatient perinatal care settings: A systematic review. Obstetrics and Gynecology, 126(5), 1048-1058.
- 16. Luca, D.L., Garlow, N., Staatz, C., Margiotta, C., & Zivin, K. (2019). Societal Costs of Untreated Perinatal Mood and Anxiety Disorders in Washington. Cambridge, MA: Mathematica Policy Research.
- Luca D.L., Margiotta C., Staatz C., Garlow E., Christensen A., & Zivin K. (2020). Financial toll of untreated perinatal mood and anxiety disorders among 2017 births in the United States. American Journal of Public Health, 110(6), 888-896.
- Byatt N, Bergman A, Maslin MC, Forkey H, Griffin JL, Moore Simas T. Promoting the Health of Parents & Children: Addressing Perinatal Mental Health by Building Medical Provider Capacity Through Perinatal Psychiatry Access Programs. Psychiatry Information in Brief 2020;17(19):1159. https://doi.org/10.7191/pib.1159.
- 19. Shonkoff, J.P., Garner, A.S., et al. (2012). The lifelong effects of early childhood adversity and toxic stress. Pediatrics, 129(1), e232-246.
- 20. Johnson, S.B., Riley, A.W., Granger, D.A., & Riis, J. (2013). The science of early life toxic stress for pediatric practice and advocacy. Pediatrics, 131(2), 319-327.
- 21. Masten, A.S., & Barnes, A.J. (2018). Resilience in Children: Developmental Perspectives. Children (Basel), 5(7).
- 22. Field, T. (2010). Postpartum depression effects on early interactions, parenting, and safety practices: A review. Infant Behavior and Development, 33(1), 1-6.
- 23. Sriraman, N., Pham, D.Q., & Kumar, R. (2017). Postpartum depression: What do pediatricians need to know? Pediatrics in Review, 38(12), 541-551.
- 24. Crear-Perry et al. (2020) Social and Structural Determinants of Health Inequities in Maternal Health. Journal of Women's Health. DOI: 10.1089/jwh.2020.8882

Questions?



I have many...

Thank you!

Aim 1

Aim 1: Full inclusion/exclusion

Systematic review of databases (PubMed, Scopus, PsycINFO, CINAHL, Cochrane, and ClincalTrials.gov) for studies that estimated rates of BD using <u>validated</u> screening or diagnostic tools

- Inclusion criteria:
 - Original research
 - Published in English
 - Participants were perinatal women (pregnant or within 12-months postpartum) aged 18 or older
 - Study used a validated screening/diagnostic tool to detect BD
 - Examples of validated diagnostic = SCID, MINI, etc
 - Examples of validated screening = MDQ, CIDI
- Exclusion criteria: Studies that were
 - Participants recruited based on a general medical condition
 - 100% of participants with pre-existing BD
 - Study did not report on bipolar disorder related outcomes

Modifications to the Downs & Black Checklist

Item #	Question	Included in this review			
Report	ing		Turken		
	Is the hypothesis/aim/objective of the study clearly described?	Yes	Interna	<i>l validity - bias</i> Was an attempt made to blind study subjects to the intervention they	1
	Are the main outcomes to be measured clearly described in the	Yes	14	have received?	No
	Introduction or Methods section?	105		Was an attempt made to blind those measuring the main outcomes of the	
2	Are the characteristics of the patients included in the study clearly	Yes	15	intervention?	No
	described?			If any of the results of the study were based on "data dredging" was this	
	Are the interventions of interest clearly described?	Yes	16	made clear?	Yes
	Are the distributions of principal confounders in each group of subjects	Yes		In trials and cohort studies, do the analyses adjust for different lengths of	
	to be compared clearly described?		17		Yes
	Are the main findings of the study clearly described?	Yes	1/		1 05
	Does the study provide estimates of the random variability in the data for	Yes	18	between the intervention and outcome the same for cases and controls? Were the statistical tests used to assess the main outcomes appropriate?	Yes
	the main outcomes?	103	18	Was compliance with the intervention/s reliable?	Yes
•	Have all important adverse events that may be a consequence of the	Yes	20		Yes
	intervention been reported?			<i>I validity – confounding/selection bias</i>	res
	Have the characteristics of patients lost to follow-up been described?	Yes	Interna	Were the patients in different intervention groups (trials and cohort	
	Have actual probability values been reported (e.g., 0.035 rather than				Yes
0	<0.05) for the main outcomes except where the probability value is less	Yes	21		res
	than 0.001?			from the same population? Were study subjects in different intervention groups (trials and cohort	
xtern	al validity	_			N.7
1	Were the subjects asked to participate in the study representative of the	No	22	studies) or were the cases and controls (case-control studies) recruited	Yes
1	entire population from which they were recruited?	INO	22	over the same period of time?	N T
2	Were those subjects who were prepared to participate representative of	No	23	Were study subjects randomised to intervention groups?	No
2	the entire population from which they were recruited?	INO		Was the randomised intervention assignment concealed from both	N.T.
2	Were the staff, places, and facilities where the patients were treated,	NT	24	patients and health care staff until recruitment was complete and	No
3	representative of the treatment the majority of patients receive?	No		irrevocable?	
nterna	l validity - bias		25	Was there adequate adjustment for confounding in the analyses from	Yes
4	Was an attempt made to blind study subjects to the intervention they	No		which the main findings were drawn?	
4	have received?		26	Were losses of patients to follow-up taken into account?	Yes
-	Was an attempt made to blind those measuring the main outcomes of the	No	Power		
<u>٦</u>	intervention?	INO		Did the study have sufficient power to detect a clinically important	L.
(If any of the results of the study were based on "data dredging", was this	Yes	27	effect where the probability value for a difference being due to chance is	Yes
	made clear?	res		less than 5%?	
	In trials and cohort studies, do the analyses adjust for different lengths of		1		
	follow-up of patients, or in case-control studies, is the time period	Yes			
	between the intervention and outcome the same for cases and controls?				
8	Were the statistical tests used to assess the main outcomes appropriate?	Yes	1		
	Was compliance with the intervention/s reliable?	Yes			
	Were the main outcome measures used accurate (valid and reliable)?	Yes	1		

Aim 1: Meta-analysis methods

- Used random- over fixed-effects model
 - Intercept in random-effects (variance component) is used to calculate study weights for contribution to pooled prev

$$w_j^* = \frac{1}{se_j^2 + \tau^2}$$

where w_i^* is the random effects weight for the *i*th study.

- Γ^2 = intercept from the homogeneity statistic Cochran's Q and other study parameters

Meta-analysis of prevalence (based on inverse variance method)

Prevalence (proportion, # cases disease/# population) follows binomial distribution

- So, binomial equation for variance (expressed as a proportion) can be used to obtain the **individual study weights** (based on IV method)

$$Var(p) = rac{p(1-p)}{N}$$
 p = prev proportion, N = pop size

- The pooled prevalence estimate (P), SE, and CIs then become (according to the inverse variance method):

$$P = \frac{\sum_{i} \frac{P_i}{Var(p_i)}}{\sum_{i} \frac{1}{Var(p_i)}} \qquad SE(P) = \sqrt{\sum_{i} \frac{1}{Var(p_i)}} \qquad CI_{\gamma}(P) = P \pm Z_{\alpha/2}SE(P)$$

- For studies with prev > 0.5, should do meta-analysis after transforming prevalence to variable that is not constrained to 0-1 and has ~ N distribution
 - Meta-analysis then done on transformed proportions, where inverse of the variance of the transformed proportion is study weight (double arcsine transformation to help with variance instability)

$$t = \sin^{-1} \sqrt{\frac{n}{N+1}} + \sin^{-1} \sqrt{\frac{n+1}{N+1}}$$
 $Var(t) = \frac{1}{N+0.5}$

n = # ppl in category, t = variance

sgn = sign operator

- transformed back to proportion for presentation

$$p = 0.5 \left\{ 1 - \text{sgn}(\cos t) \left[1 - \left(\frac{\sin t - \frac{1}{\sin t}}{N} \right)^2 \right]^{0.5} \right\} \qquad \text{LLC} = \begin{cases} 0 & \frac{it^2 \leq 2}{\sqrt{1 - \frac{1}{\sqrt{v}} + \frac{1}{\sqrt{v}}}} \\ 0.5 \left\{ 1 - \frac{\sin t}{\sqrt{1 - \frac{1}{\sqrt{v}}}} \right\}^{1/2} \\ 1 - \left(\frac{\sin t - \frac{1}{\sqrt{v}}}{\sqrt{v}} \right)^2 \right]^{0.5} \\ ULC = \begin{cases} 0 & \frac{1}{\sqrt{v}} + \frac{1}{\sqrt{v}} \\ 0.5 \left\{ 1 - \frac{\sin t}{\sqrt{v}} + \frac{\sin t}{\sqrt{v}} \right\}^{1/2} \\ 0.5 \left\{ 1 - \frac{\sin t}{\sqrt{v}} + \frac{\sin t}{\sqrt{v}} \right\}^{1/2} \\ 0.5 \left\{ 1 - \frac{\sin t}{\sqrt{v}} + \frac{\sin t}{\sqrt{v}} \right\}^{1/2} \\ 1 - \left(\frac{\sin t}{\sqrt{v}} + \frac{\sin t}{\sqrt{v}} \right)^2 \right]^{0.5} \\ ULC = \begin{cases} 0 & \frac{1}{\sqrt{v}} + \frac{1}{\sqrt{v}} \\ 0.5 \left\{ 1 - \frac{\sin t}{\sqrt{v}} + \frac{\sin t}{\sqrt{v}} \right\}^{1/2} \\ 0.5 \left\{ 1 - \frac{\sin t}{\sqrt{v}} + \frac{\sin t}{\sqrt{v}} \right\}^{1/2} \\ 1 - \left(\frac{\sin t}{\sqrt{v}} + \frac{\sin t}{\sqrt{v}} \right)^2 \right]^{0.5} \\ 0.5 \left\{ 1 - \frac{\sin t}{\sqrt{v}} + \frac{\sin t}{\sqrt{v}} \right\}^{1/2} \\ 0.5 \left\{ 1 - \frac{\sin t}{\sqrt{v}} + \frac{\sin t}{\sqrt{v}} \right\}^{1/2} \\ 0.5 \left\{ 1 - \frac{\sin t}{\sqrt{v}} + \frac{\sin t}{\sqrt{v}} + \frac{\sin t}{\sqrt{v}} \right\}^{1/2} \\ 0.5 \left\{ 1 - \frac{\sin t}{\sqrt{v}} + \frac{\sin$$

Barendregt JJ, Doi SA, Lee YY et al. (2013) Meta-analysis of prevalence. J Epidemiol Community Health.

<u>Table 2.1a</u> – Prevalence of bipolar disorder and bipolar-spectrum mood episodes in the perinatal period

Table 1 a presents prevalence of BD and bipolar-spectrum mood episodes by study in this review. Perinatal status indicates when the sampling was done - during pregnancy only, postpartum only, or both. Population describes the group of women in the denominator of the reported rates; all indicates that there were no pertinent exclusion criteria and the sample ostensibly represents the "general" perinatal population; MDQ+ is reporting rates for the subset of the sample that had a positive MDQ (thus have probably BD); BD only is reporting rates only in women with BD preceding the perinatal period. Rates or rate ranges are reported for both prevalence of BD and by mood episode type. Finally, notes elaborate more on the specifics of how rate measurements were conducted.

	Perinatal status			Overall rates of	Rates of mood episode	s that occur <u>in the peri</u>	natal period	
Article identifier	Pregnant	Postpartum	Population	bipolar disorder	Manic	Depressive	Mixed	Notes
Celik (2016) ¹¹¹		X	All	4.8 – 17.5%	No rates, see notes for scores	22.2 - 42.9%	n/a	for measure overall rates: MDQ original scoring (7+2) method ⁴ used (4.8%) and ulternate MDQ scoring (7+ only ⁴) used (17.5%) <u>To measure current symptoms</u> : mHCL-32 used to measure manic symptoms (27.0% and 13+ symptoms but validated citeria its higher; therefore does meet criteria for notential manic/hypomanic episode); EPDS used to measure depressive symptoms 42.9% notifyive BDS used to measure depressive symptoms (27.0% notifyive).
Clark			All	3.3%	n/a	11.1%	n/a	for measure overall rates: MDQ original scoring (7+2) method ⁴ used (3.3%) in all participants; of those that screened positive on EPDS and/or MDQ, SCID was done (37.0%)
(2015) ⁹²		Х	MDQ+	100% ^ь	n/a	66.7%	n/a	To measure current symptoms; EPDS used to measure depressive symptoms (11.0% positive in all participants, 66.7% in those MDQ+; 91.2% in those with BD per C(D)
Driscoll (2017) ¹⁰⁶	x	x	BD only	100%ª	No rates, see notes for scores	No rates, see notes for scores	n/a	To measure overall rates: SCID used (100%) To measure current symptoms: Symptom scales were used to measure differences between women who continued or discontinued psychiatric meds in pregnancy/pp. SIGH-ADS and HAM-D used to measured depression at points in pregnancy - the mean scores were similar across groups and of mild/moderate severity; SIGH-ADS and HAM-D scores tended to be lower pp for all groups. MRS used to measure maina - minia - low scores groups all course in newmack used to measure maina - minia - low scores groups and point all groups. MRS used to measure maina - minia - low scores groups all course in newmarks and the scores tendence of the score starts and the score starts and the score score and the score scor
Dudek			All	3.8-25.5%	n/a	16.0%	n/a	To measure overall rates; MDQ original scoring (7+2) method ⁴ used (3.8%), alternate MDQ scoring (7+ only) ² used (25.5%), and alternate MDQ scoring (8+
(2014) ⁹³		X	MDQ+	100% ^b	n/a	65.6 – 72.1%	n/a	only/ ⁵ used (15.1%) <u>To measure current symptoms</u> : EPDS used to measure depressive symptoms (16.0% positive in all, 65.6% positive in MDQ+ using 7+ only scoring, 72.1% positive in MDQ+ using 8+ only scoring)
Giardinelli	Х				n/a	21.9%	n/a	To measure overall rates: SCID used (1.5%)
(2012) ⁹⁴		X	All	1.5%	n/a	13.2%	n/a	<u>To measure current symptoms</u> : EPDS used to measure depressive symptoms in pregnancy and postpartum, but neither rates, scores, nor associations with bipolar disorder reported; in pregnancy, overall 12% scored 10-12, 10%> 13; postpartum: 7.6% scored 10-12, 5.6%> 13.
Jaeschke			All	4.6 – 23.7%	n/a	15.2%	n/a	To measure overall rates; MDQ original scoring (7+2) method ^a used (4.6%) and alternate MDQ scoring (7+ only) ^c used (23.7%)
(2017) ⁹⁵		X	MDQ+	100% ^b	n/a	24.3%	n/a	To measure current symptoms; EPDS used to measure depressive symptoms (15.2% positive overall; 24.3% positive in those MDQ positive; 12.4% in those MDQ negative)
Kim (2006) ⁹⁶	X		All	3.9%	n/a	22.1%	n/a	To measure overall rates: MDQ original scoring (7+2) method ⁴ used (3.9%) To measure current symptoms: PRIME-MD PHQ used to measure depressive symptoms (14.3% screened positive for minor depression, 7.8% for major depression)
	X	X	BD/MDD	32.3% ^a	n/a	16.2 - 44.0%	n/a	To measure overall rates; SCID used (32.3%)
Kimmel (2015) ¹⁰⁷		X	BD	100%	n/a	30.8%	n/a	To measure current symptoms: SCID used to measure current depressive symptoms 30.8% developed postpartum depression in BD; 44.0% developed postpartum depression in MDD, 39.5% overall; Overall: 25% remained well all through perinatal period; 25% depressed in pregnancy but recovered and were well postpartum; 33.9% were depressed all perinatal period; 16.2% were well in premnex but developed PDD.
Kumar (2016) ⁹⁷		X	All	0%	n/a	27.0%	n/a	To measure overall rates: MINI used (0%) To measure current symptoms: MINI used to diagnose depressive symptoms (27.0% with depressive disorder NOS)
(2010)02			All	8.7-18.8%	n/a	22.5%	n/a	To measure overall rates: MDQ original scoring (7+2) method ⁴ used (8.7%) and alternate MDQ scoring (7+ only) ² used (18.8%)
Masters (2019)98	X	Х	MDQ+	100% ^b	n/a	55.6%	n/a	To measure current symptoms: EPDS used to measure depressive symptoms (22.5% positive overall: 55.6% positive in those MDO positive)

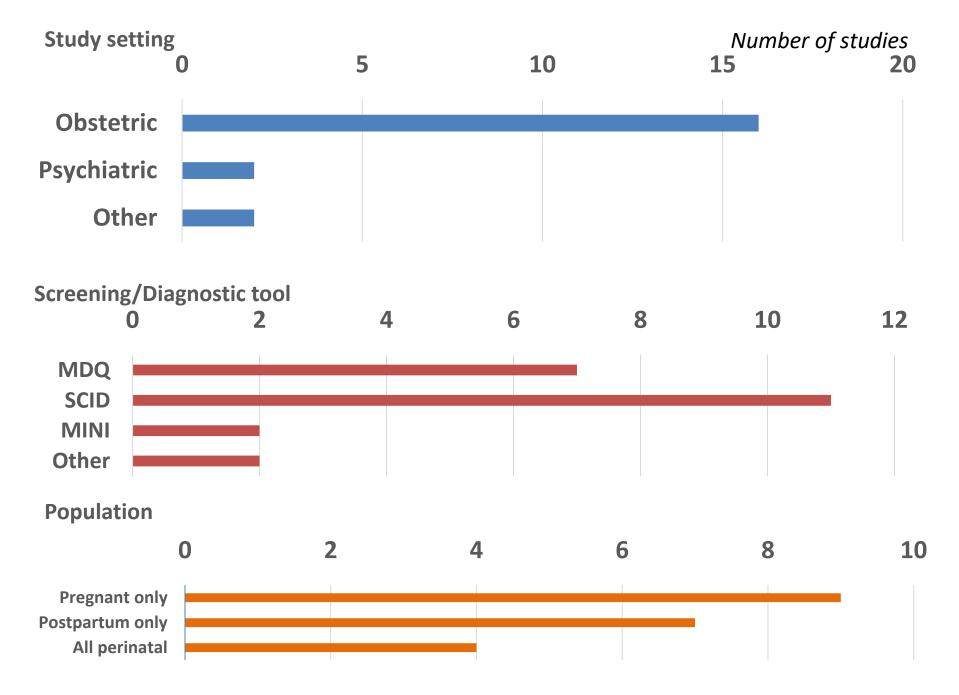
<u>Table 2.1a</u> – Prevalence of bipolar disorder and bipolar-spectrum mood episodes in the perinatal period

Table 1 a presents prevalence of BD and bipolar-spectrum mood episodes by study in this review. Perinatal status indicates when the sampling was done - during pregnancy only, postpartum only, or both. Population describes the group of women in the denominator of the reported rates; all indicates that there were no pertinent exclusion criteria and the sample ostensibly represents the "general" perinatal population; MDQ+ is reporting rates for the subset of the sample that had a positive MDQ (thus have probably BD); BD only is reporting rates only in women with BD preceding the perinatal period. Rates or rate ranges are reported for both prevalence of BD and by mood episode type. Finally, notes elaborate more on the specifics of how rate measurements were conducted.

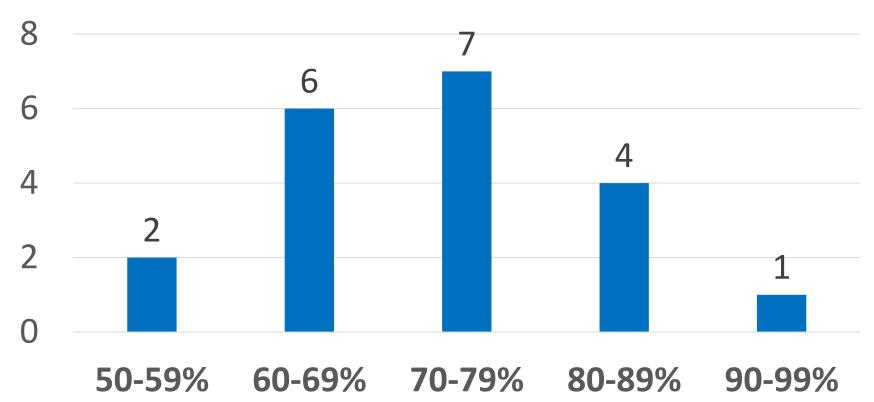
	Perinatal status			Overall rates of	Rates of mood episodes that occur <u>in the perinatal period</u>			
Article identifier	Pregnant	Postpartum	Population	bipolar disorder	Manic	Depressive	Mixed	Notes
Pingo (2017) ⁹⁹		X	All	0%	31.6%	15.8-45.6%	17.5%	<u>Fo measure overall rates:</u> SCID used (0%) <u>To measure current symptoms:</u> Highs scale used to measure hypomanic symptoms at 3 days pp (31.6%); EPDS used to measure depressive symptoms at 3 days pp (15.8% positive) and 6 weeks pp
Pope (2013) ¹⁰⁰	x	X	MDD/BDII	36.1%ª	No rates, see notes for scores	n/a	n/a	45.6%): 17.5% positive on highs and EPDS both at 3 days pp. To measure overall rates: SCID used (36.1%) <u>To measure current symptoms:</u> YMRS used to measure hypomanic symptoms (40.8% score > 3, but validated criteria cutoff is higher, therefore does meet criteria for potential manic/hypomanic episode)
Robakis (2015) ¹⁰¹	x	x	Combined	8.2% ^{a,c}	n/a	No rates, see notes for scores	n/a	To measure overall rates: SCID used (8.2%) To measure current symptoms; EPDS was used to measure depressive symptoms: mean postnatal EPDS scores were 5.81 for women with no mood disorder history, 6.86 for women with history of unipolar depression, and 12.25 for women with history of biolard isorder respectively
Sharma (2011) ¹⁰²		X	MDD/BD	45.6 - 48.0% ª	n/a	n/a	n/a	To measure overall rates: MDQ original scoring (7+2) method ^d used (45.6%) and alternate MDQ scoring (8+ only) ^f used (48.0%); SCID used (45.6%)
	X		_		8.1%	43.2%	n/a	To measure overall rates: SCID used (100%)
Sharma (2013) ¹⁰³		X	BDII	100%ª	27.0%	43.2%	n/a	To measure current symptoms: SCID used to measure hypomanic and depressive episodes; 51% had a mood episode while pregnant 0.3% had a mood episode postpartum; 8.11% had 1+ hypomanic episodes in pregnancy and 43.24% had 1+ depressive episodes in pregnancy; 27.03% had 1+ hypomanic episodes in pregnancy and 43.24% and 1+ depressive episodes in pregnancy and
Charmer (2014)108	Х			37.0%	n/a	n/a	n/a	To measure overall rates: SCID used at start (37.0%) and MINI at
Sharma (2014) ¹⁰⁸		X	WIDD/BDII	41.1%	n/a	n/a	n/a	end (41.1%) to see conversion rate to BD
Sit (2014) ¹⁰⁴	X		Combined	26.0% ^{a,c}	n/a	n/a	n/a	To measure overall rates: SCID used (26.0%)
Sole (2019) ¹⁰⁹	X		Combined	50.0% ^{a,c}	n/a	n/a	n/a	To measure lifetime rates: SCID used (50.0%)
Uguz (2019) ¹⁰⁵		X	All	0.2%	n/a	n/a	n/a	To measure overall rates: SCID used (0.2%)
Vesga-López (2008) ⁵⁰	X	X	All	2.9%	n/a	n/a	n/a	To measure overall rates: AUDADIS-IV used (2.9%)
	X			100%	n/a	n/a	n/a	To measure overall rates: SCID used (100%)
Wisner (2004) ¹¹⁰		X	BD	100% ^a	7.7%	50.0%	11.5%	To measure current symptoms: episodes compared between medicated (VLP) and non-medicated groups; hypomanic/manic episode postpartum (6.7% in VLP vs 9.1% in non-med); mixed episode pp (6.7% in VLP vs 18.2% in non-med); depressive episode pp (53.3% in VLP vs 45.5% non-med); any episode pp (6.7% in VLP vs 72.7% non-med)
			All	n/a	n/a	14.0%	n/a	To measure overall rates: SCID used (22.6% in those with postpartum depression)
Wisner (2013) ³⁵		X	PPD	22.6%	n/a	100% See notes for association	n/a	To measure current symptoms: EPDS used (14.0% overall, 100% in those with postpartum depression); higher EPDS cut points mor predictive of BD than MDD or others

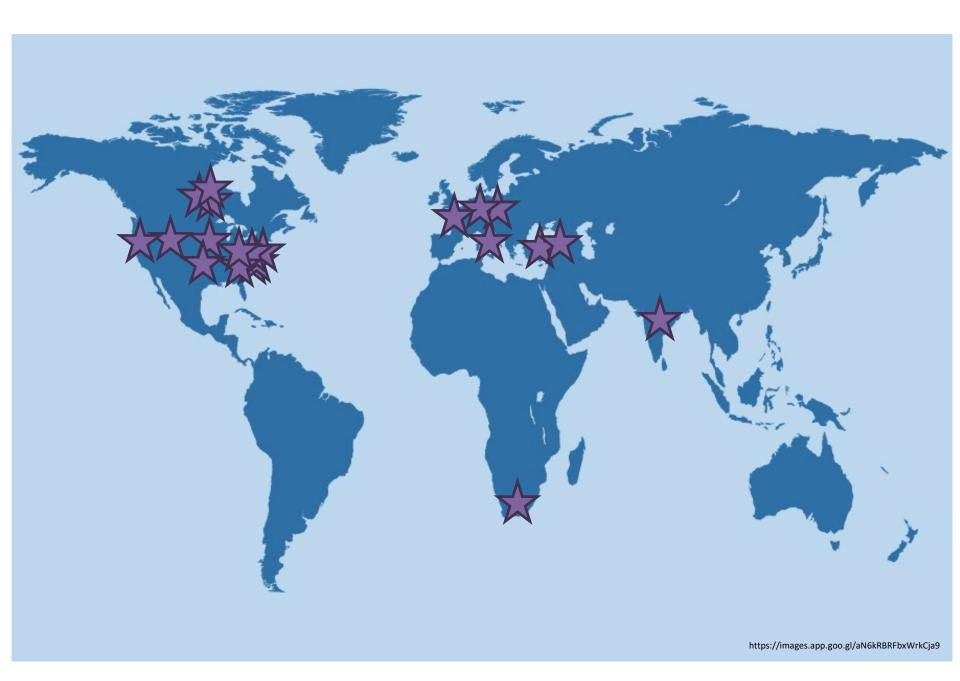
SUPPLMENTAL TABLE S2.3- Summary of studies included in the systematic review				
Article identifier	Location, time frame, & study design	Objective	Study sample	Downs & Black quality rating
Celik (2016) ¹¹¹	Location: Batman, Turkey Setting: Family medicine practice Time period: February 2016 Study design: Cross-sectional	depression	Sample size: 63 Age, years (mean, SD): 30.1 (5.2) Study participants: Postpartum women Pertinent inclusion criteria: none	76.9%
Clark (2015) ⁹²	Time period: Oct 2011 – March 2012 Study design: Cross-sectional	To use the MDQ & EPDS to identify depression and history of hypomania/mania in postpartum women	Sample size: 1,279 Age: differed by group Study participants: Postpartum women Pertinent inclusion criteria: none	85.7%
Driscoll (2017) ¹⁰⁶	Setting: Specialized women's mental health center	pharmacotherapy on symptoms, characterize depression and mania in perinatal period, and compare symptom	Sample size: 159 Age, years (mean, SD): 26.3 (6.2) Study participants: Pregnant and postpartum women Pertinent inclusion criteria: Bipolar disorder diagnosis	85.7%
Dudek (2014) ⁹³	Setting: Obstetric clinic Time period: February 2010 - April 2012	To investigate whether presumed postpartum depression with bipolar features differs from the unipolar postpartum depression	Sample size: 344 Age, years (mean, SD): 30.2 (4.3) Study participants: Postpartum women Pertinent inclusion criteria: No prior history of psychiatric illness or treatment	73.3%
Giardinelli (2012) ⁹⁴	Setting: Obstetric clinic Time period: April 2007 - April 2008	To analyze prevalence of anxiety and mood disorders, risk factors, and sociodemographic features in perinatal women	Sample size: 590	64.3%
Jaeschke (2017) ⁹⁵	Location: Krakow & Tarnow, Poland Setting: Labor & delivery units Time period: Nov 2009 – Feb 2013 Study design: Cross-sectional	To analyze the prevalence, correlation, and associated characteristics of bipolar symptoms in women with or without postpartum depression	Sample size: 434 Age, years (mean, SD): 30.2 (4.3) Study participants: Postpartum women Pertinent inclusion criteria: No prior history of psychiatric illness	76.9%
Kim (2006) ⁹⁶	Setting: Obstetric clinic	To assess prevalence of psychiatric illness in Spanish- and English-speaking obstetric patients with lower incomes in and examine associations between diagnoses and prenatal	dSample size: 154 1 Age, years (mean, SD): 25 (5.7)	61.5%
Kimmel (2015) ¹⁰⁷	Location: Baltimore, MD, USA Setting: Mood disorders center Time period: not reported Study design: Prospective	To associate depression during pregnancy and use of medications, and clinical risk factors for postpartum depression	Sample size: 93 Age, years (mean, SD): 30.5 (6.2) Study participants: Pregnant and postpartum women Pertinent inclusion criteria: History of a mood disorder	71.4%
Kumar (2016) ⁹⁷	Location: Mysore, India Setting: Labor & delivery unit Time period: Jun – Dec 2011 Study design: Cross-sectional	To assess psychiatric morbidity and correlates in postpartum women	Sample size: 152 Age, years (mean, SD): 23 (4.8) Study participants: Postpartum women Pertinent inclusion criteria: none	69.2%
Masters (2019) ⁹⁸	Setting: Obstetric clinics Time period: May 2016 – Jun 2018	To describe proportion of perinatal women who screen positive for bipolar disorder in the obstetric setting and associations with characteristics and healthcare utilization	Sample size: 574 Age, years (mean, SD): 31.5 (5.3) Study participants: Pregnant and postpartum women Pertinent inclusion criteria: none	85.7%

Article identifier	Location, time frame, & study design	Objective	Study sample	Downs & Black quality rating
Pingo (2017) ⁹⁹	Location: Cape Town, South Africa Setting: Obstetric clinic Time period: Feb 2005 - July 2010 Study design: Prospective	To evaluate frequency and factors associated with probable postpartum hypomania and postpartum depression	Sample size: 57 Age, years (mean, SD): 25.1 (6.4) Study participants: Pregnant and postpartum women Pertinent inclusion criteria: none	60.0%
Pope (2013) ¹⁰⁰	Location: London, ON, Canada Setting: Obstetric clinic Time period: Jun 2005 - Mar 2010 Study design: Prospective	Io explore prevalence of suicidal ideation in perinatal period in women with history of major depression or bipolar disorder II and associated characteristics.	Sample size: 147 Age, years (mean, SD): 29.0 (5.5) Study participants: Pregnant and postpartum women Pertinent inclusion criteria: Mood disorder diagnosis (MDD or BDII)	71.4%
Robakis (2015) ¹⁰¹	Setting: Obstetric clinic Time period: Sept 2011 - March 2014	Io explore relationship between antenatal optimism and depressive symptoms, attitudes toward maternity, and mother-to-infant bonding postnatally.	Sample size: 98 Age, years (mean, SD): 32.2 (4.9) Study participants: Pregnant and postpartum women Pertinent inclusion criteria: 30% of recruited sample had mood disorder	61.5%
Sharma (2011) ¹⁰²	Location: London, ON, Canada Setting: Perinatal clinic in a psychiatric hospital Time period: 2005 – 2009 Study design: Cross-sectional	To study performance of the MDQ during the postpartum period among women with bipolar disorder	Sample size: 125 Age, years (mean, SD): 28 (5.2) Study participants: Postpartum women Pertinent inclusion criteria: Mood disorder diagnosis (MDD or BD)	61.5%
Sharma (2013) ¹⁰³	Location: London, ON, Canada Setting: Obstetric clinic Time period: not reported Study design: Prospective	To report on psychotropic drug use in bipolar disorder II in perinatal period risk of recurrence	Sample size: 53 Age, years (mean, SD): 27.7 (5.4) Study participants: Pregnant and postpartum women Pertinent inclusion criteria: BDII diagnosis	92.9%
Sharma (2014) ¹⁰⁸	Location: London, ON, Canada Setting: Perinatal clinic in a psychiatric hospital Time period: 2005 – 2009 Study design: Prospective	16 investigate rate and risk factors for diagnostic conversion from major depression to bipolar disorder & from bipolar disorder II to bipolar disorder I during perinatal period	Sample size: 146 Age: differed by group Study participants: Pregnant and postpartum women Pertinent inclusion criteria: Mood disorder diagnosis (MDD or BDII)	57.1%
Sit (2014) ¹⁰⁴	Location: Pittsburgh, PA, USA Setting: Obstetric hospital (not specified if inpatient or outpatient) Time period: not specified Study design: Prospective	To investigate relationship between having a maternal mood disorder and adverse pregnancy outcomes	Sample size: 192 Age, years (mean, SD): 28.7 (6.0) Study participants: Pregnant women Pertinent inclusion criteria: Diagnosis of MDD, BD, or women without history of psychiatric illness	92.9%
Sole (2019) ¹⁰⁹	Location: Barcelona, Spain Setting: Perinatal Psychiatry Program Time period: Jan 2005 - March 2017 Study design: Prospective	To evaluate obstetric outcomes and labor type in pregnant women with bipolar disorder compared with pregnant women without any psychiatric	Sample size: 200 Age, years (mean, SD): 34.9 (4.3) Study participants: Pregnant women Pertinent inclusion criteria: Diagnosis of BD or women without history of psychiatric illness	45.5%
Uguz (2019) ¹⁰⁵	Location: Konya, Turkey Setting: Labor & Delivery unit Time period: not reported Study design: Cross-sectional	To compare prevalence of mood and anxiety disorders in pregnant and non- pregnant women	Sample size: 1,154 Age, years (mean, SD): 28.3 (5.7) Study participants: Postpartum women Pertinent inclusion criteria: none	66.7%
Vesga-López (2008) ⁵⁰	Location: USA Setting: NESARC survey (civilians by census) Time period: 2001-2002 Study design: Cross-sectional		Sample size: 1,524 Age: differed by group Study participants: Pregnant and postpartum women Pertinent inclusion criteria: none	85.7%
Wisner (2004) ¹¹⁰	Location: Pennsylvania, USA Setting: not reported Time period: Aug 1996 - July 2000 Study design: Prospective	To see if valproate immediately postpartum in women with bipolar disorder would prevent episodes and how it affects time to recurrence	Sample size: 37 Age: differed by group Study participants: Pregnant and postpartum women Pertinent inclusion criteria: Diagnosis of bipolar disorder	71.4%
Wisner (2013) ³⁵	Time period: not specified	onset postpartum, during pregnancy, or predating pregnancy, to evaluate the rate of self-harm ideation, and define disorders associated with positive	Sample size: 826 Age, years (mean, SD): 28.8 (5.9) Study participants: Postpartum women Pertinent inclusion criteria: Postpartum depression (via positive EPDS)	84.6%



Quality rating





Details about estimates

<u>Table 2.1b</u> – Summary of overall prevalence rates of bipolar disorder and bipolar-spectrum mood episode occurrence from included studies, stratified by perinatal stage

by permatar stage						
	Prevale	Prevalence rates		Current episode or symptom occurrence		
	MDQ	Diagnostic	Depressive episodes	Hypomanic/Manic episodes	Mixed episodes	
Women without known psychiatric illnes	s preceding the po	erinatal period				
Pregnant women			21.9 - 22.1%	ýo –		
Postpartum women	3.3 - 25.6% 0.0 - 2.9%		11.1 - 45.6%	31.6%	17.5%	
All perinatal women			11.1 – 45.6%	31.6%	17.5%	
Women with bipolar disorder preceding	the perinatal peri	od				
Pregnant women			43.2%	8.1%		
Postpartum women	100%	100%	24.3 - 72.1%	7.7 – 27.0%	11.5%	
All perinatal women			24.3 - 72.1%	7.7 – 27.0%	11.5%	
MDQ = Mood Disorder Questionnaire						
Diagnostic = includes the Structured Clinical	Interview for the Da	SM-IV; MINI = Mini	-International Neuropsych	iatric Interview; AUDADIS-IV =	= Alcohol Use Disorder	
- • •						

and Associated Disabilities Interview Schedule-DSM-IV

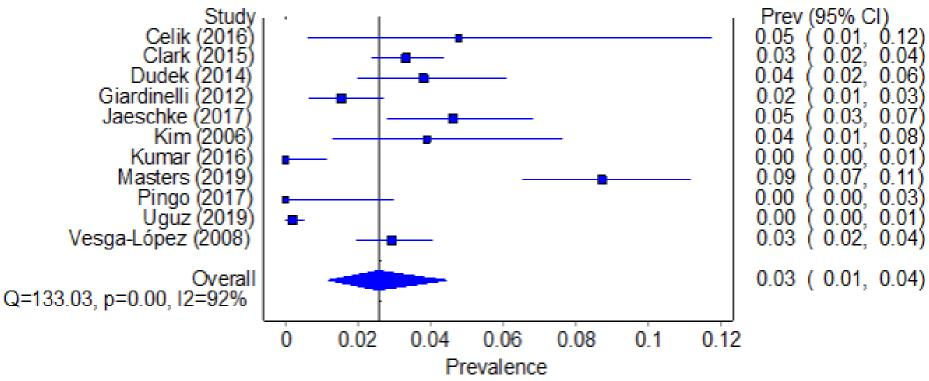
<u>Table 2.2b</u> – Pooled prevalence of any type of bipolar-spectrum mood episode in the perinatal population

Population	Studies included	Pooled prevalence (%)	95% CI	Heterogeneity index (I ²)
Women without known psychiatric	Episodes in pregnancy (n=2)94,96	22.0	19.0 - 25.0	-
illness preceding the perinatal period	Episodes postpartum (n=8) ^{35,92-95,97,99,111}	18.0	14.1 - 22.2	-
$(n = 10)^{35,92-99,111}$	Any episodes in perinatal period	20.1	16.0 - 24.5	91%
Women with bipolar disorder preceding	Episodes in pregnancy (n=1) ¹⁰³	51.4	_	-
the perinatal period	Episodes postpartum (n=6) ^{92,93,95,103,107,110}	54.8	34.6 - 74.3	-
$(n = 7)^{92,93,95,98,103,107,110}$	Any episodes in perinatal period	54.9	39.2 - 70.2	89%

Bipolar disorder and history of psychiatric diagnoses were established by screening tool (Mood Disorder Questionnaire) and/or diagnostic interview (Structured Clinical Interview for the DSM-IV, the Mini-International Neuropsychiatric Interview, the Alcohol Use Disorder and Associated Disabilities Interview Schedule-DSM-IV)

Pooled prevalence of bipolar disorder in perinatal women was 2.6%

Studies included	Pooled prevalence (%)	95% CI	Heterogeneity index (I ²)
All studies using screening tool (n = 6)	4.8	3.1 – 6.9	78%
All studies using diagnostic interview (n = 5)	0.7	0.0 – 2.3	90%
All studies (n=11)	2.6	1.2 – 4.5	92%



Pooled prevalence of BD-spectrum mood episodes in perinatal women WITHOUT a history of psychiatric illness was 20.1%

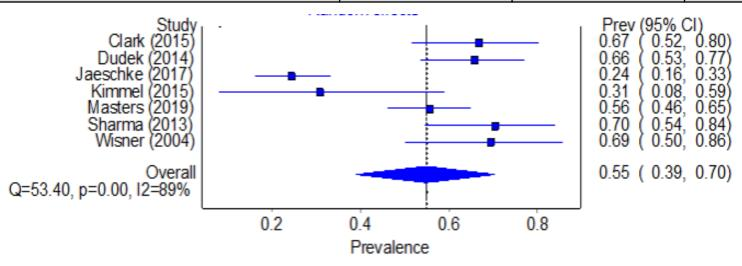
Studies included	Pooled prevalence (%)	95% CI	Heterogeneity index (I ²)
Episodes in pregnancy (n=2)	22.0	19.0 – 25.0	-
Episodes postpartum (n=8)	18.0	14.1 – 22.2	-
Any time (n = 10)	20.1	16.0 – 24.5	91%
Celik (2016) Clark (2015) Dudek (2014) Giardinelli (2012) Jaeschke (2017) Kim (2006) Kumar (2016) Masters (2019) Pingo (2017) Wisner (2014) Q=99.64, p=0.00, I2=91%	0.3 0.4 0. Prevalence	0.11 (0.0 0.16 (0.7 0.22 (0.7 0.15 (0.7 0.22 (0.7) 0.24 (0.7) 0.20 (0.7)	13, 0.33) 09, 0.13) 12, 0.20) 19, 0.25) 12, 0.19) 16, 0.29) 20, 0.34) 19, 0.26) 33, 0.59) 12, 0.16)

Episode type ¹	
Depressive episodes	Hypomanic/Manic/Mixed episodes
11.1 – 45.6%	17.5 – 31.6%

¹Raw estimates (rather than pooled prevalences from meta-analyses)

Pooled prevalence of BD-spectrum mood episodes in perinatal women WITH a history of psychiatric illness was 54.9%

Studies included	Pooled prevalence (%)	95% CI	Heterogeneity index (I ²)
Episodes in pregnancy (n=1)	51.4	-	-
Episodes postpartum (n=6)	54.8	34.6 - 74.3	-
Any time (n = 7)	54.9	39.2 – 70.2	89%



Episode type ¹	
Depressive episodes	Hypomanic/Manic/Mixed episodes
24.3 – 72.1%	7.7 – 27.0%

¹These are raw estimates (rather than pooled prevalences from meta-analyses) presented to give a sense of the breakdown

Comparing depressive episodes rates in women with and without BD

- Eight studies compared rates of depressive episodes in women with and without BD
- 6/8 studies, depressive episodes were higher in women with
 BD than in those without
- When prevalence rates were compared, women with BD were
 6.5-times as likely to have a depressive episode than those
 without probable BD/with unipolar depression

Aim 2

Guideline for the 5 areas of discussion in the focus groups

- 1) What has been your experience caring for pregnant and postpartum women with bipolar disorder?
- 1) What is your reaction to the standard of care set forth by ACOG's safety bundle* with regards to screening for bipolar disorder? What challenges have you encountered, or do you anticipate, in implementing screening for bipolar disorder?
- 1) How do you respond to positive screens for BD or those who report having the disease? If a patient is identified as having or potentially having BD, what do you typically do or what might you consider as the most feasible plan of action?
- 1) Are you comfortable prescribing any psychotropic medications for bipolar disorder, if necessary?
- 1) Now knowing the safety bundle recommends to screen for and bipolar disorder and refer for treatment, and what would help you address them? What are your general experiences with and reactions to the MCPAP for Moms program when caring for women with BD or suspected BD? What resources would help you to best address your patients with BD? This can be in addition to, alteration of, or outside of MCPAP for Moms.

Aim 2: Details about qualitative analyses

- Modified grounded theory known as "Coding Consensus, Cooccurrence, and Comparison"
 - Two study investigators (GM, LX) independently reviewed focus group transcripts and generated a preliminary codebook with themes
 - The preliminary codebook, though created inductively using the data itself to identify themes, included a priori domains governed by the study aims, prior work, and relevant literature
 - Preliminary codebooks were discussed by the investigators and agreed upon as a semi-final version, with operational definitions for each code
 - Then, the investigators independently coded all three focus groups based on the semi-final codebook, discussing discrepancies and refining the codebook as necessary after each.
 - Dedoose was used to assist in qualitative analyses. Identified themes were grouped and reported overall as well as by exposure level.
- Goal is to generate theories from data, where theories are plausible relationships among a set of concepts within the data

	Bipolar disorder and Providers - GROUP CODEBOOK				
		Codes, definitions and illustrative quotes			
lode (c	hild codes indented)	Definition			
	Knowledge & current understanding	Comments from providers around their existing/prior knowledge of anything related to bipolar disorder			
_		Examples of prior knowledge, drawn upon for discussion			
	BD epidemiology, risks, etc.	Comments from providers around their existing knowledge of rates of BD in their patients, the risks of treating or not treating BD, etc.			
	BD treatment, management, etc.	Comments from providers around their existing knowledge of how to treat BD in perinatal women, what drugs to use, risks/rewards of drugs, other			
		therapies, etc.			
	BD relation to MDD and other perinatal mood disorders	Comments from providers around their knowledge of BD as a risk in their patients with specific regard to other PMADs			
	Knowledge - Other	Anything else not covered in the above that references existing knowledge of anything related to bipolar disorder			
	Reaction and attitudes	Comments from providers around their attitudes towards any type of management of bipolar disorder in the perinatal setting			
	Thoughts about role in management	Reaction/attitudes to the suggestion that OBs should play a role in treating mental health conditions			
		Thoughts about role in management (e.g., what they should or should not be doing)			
	Importance of management/Valuable use of time and resources	Reaction/attitudes to relative importance of OBs managing mental health conditions and whether it is a valuable use of their time/resources			
	New policies and recommendations	Reaction/attitudes to formal recommendations about managing BD (e.g., MMH safety bundle)			
	1	Thoughts about national or internal new policies and recommendations (e.g., Safety bundle)			
	Legal issues/ramifications	Thoughts (generally concerns) about legal issues/litigation risks for OBs that manage BD			
	Provider reaction/attitudes - Other	Reaction/attitudes to content not included above			
	Experience	Should be examples of actual experiences			
	Education	Experiences with ongoing/current education for BD or suggestions for the future			
	Eurouton	Should be examples of ongoing or future efforts, rather than demonstrating current knowledge or understanding of BD			
	Screening	Experiences with screening for BD			
	Assessing	Experiences with assessing for BD (after positive screen or other scenarios)			
	i. Patients come in having stopped medications	Patients come in after self-discontinuing meds, or after a provider tells them to do so.			
	1. I attents come in naving stopped incurcations	Talking about stopping meds – should include discussion of stigma			
		Experiences with psychiatric consultations for BD			
	Psychiatric consultations	Should be examples of one-time (ish) consults			
		Can include formal and more informal/curbside – relying on friends			
	Treating	Experiences treating BD			
	i. Bridge treatment	Experiences in providing bridge treatment for BD			
	i. Psychiatric emergency	Experiences in handling psychiatric emergencies			
		Experiences following-up after initial treatment or referral			
	Follow-up while treating	This is done by original provider			
	Referral for long term services	Experiences referring patients for further treatment for BD			
		Experiences transitioning women with BD to other care at the end of the perinatal period, including communication with other providers and care			
	Transition of care at end of perinatal period	coordination			
	Time/resources	Experiences specific to time/resource allocation			
	Language/ cultural/ etc. considerations	Experiences specific to time/resource allocation that have to do with language needs, cultural, religious, sexual, etc. needs			
		Experiences working with other professionals			
	Care coordination	This is in contrast of one time consults - should be examples of longer-term/sustained relationships			
	i. Intra-practice coordination	Experiences working with or relying on other staff/ assistants/ other providers within their practice			
	ii. Inter-practice coordination	Experiences working with or relying on other staff assistants/ other providers outside of their practice			
	Acceptance/ pushback/ stigma	Experiences working with or retying on other starts assistants other providers outside or then practice			
	i. Acceptance/stigma from patients	Experiences with or exposure to patient acceptance in OBs managing BD			
	i. Acceptance/stigma from providers	Experiences with or exposure to provider acceptance in OBs managing BD			
	a. Provider experience - Other	Other experiences in managing BD that aren't covered above			
	Provider questions	Questions providers have about any of the management of BD			
	Codebook - Other	Other provider comments that do not fit into any of the above categories.			
he bela	ow categories may or may not be co-coded with the above categories				
	Successes/Facilitators	Successes or facilitators noted			
	Successes/ racifitators	Should demonstrate more of a current example of what to do (vs. future recommendation)			
	Challenges	Challenges noted			
		Provider recommendations for how to best help other providers manage BD and incorporating it into the perinatal setting			
	Recommendations	Provider recommendations for now to best nelp other providers manage BD and incorporating it into the perinatal setting			

Table 3.1: Demographic characteristics of clinici	an participants		
Characteristic	All participants (n = 31)	No exposure (n = 7)	MCPAP for Moms exposure (n = 24)
		(n,%)	
Female gender	27 (87.1)	6 (85.7)	21 (87.5)
Race			
Asian/Pacific Islander	3 (9.7)	2 (28.6)	1 (4.2)
Black/African Americar	1 (3.2)	0	1 (4.2)
White	24 (77.4)	5 (71.4)	19 (79.2)
Other	1 (3.2)	0	1 (4.2)
Hispanic/Latino/Latina ethnicity	1 (3.3)	0	1 (4.4)
Professional Role			
Physiciar	14 (45.2)	7 (100)	7 (29.2)
Nurse	6 (19.4)	0	6 (25.0)
Certified Nurse Midwife	2 (6.5)	0	2 (8.3)
Medical Assistant	8 (25.8)	0	8 (33.3)
Practice Manager	1 (3.2)	0	1 (4.2)
Years of experience (#, SD)	11.6 (10.5)	17.4 (15.6)	9.7 (7.9)
Professional setting			
Academic Medical Center	4 (12.9)	4 (57.1)	0
Health system with academic affiliation	14 (45.2)	1 (14.3)	13 (54.2)
Health system without academic affiliation	12 (38.7)	1 (14.3)	11 (45.8)
Federally Qualified Health Center	1 (3.2)	1 (14.3)	0
Screen for bipolar disorder*	19 (63.3)	2 (28.6)	17 (73.9)

Table 3.2. Participant assessment on the role of the obstetric professional in identification and treatment of BD

Table 3.2. Participant assessmen			onal in identification and treatment of BD	n	
				Exposure to MCl	
Identified barriers/facilitators			Illustrative Example		Illustrative Example
Theme 1: Participants with adequ	ate support see addressi		BD as an important and valuable part of their	role as obstetric p	professionals.
	Aversion to		[Screening for BD] an unfunded mandate.		
Barriers	incorporating BD into	IX	You didn't get any more time in the day, you		
	their care	1	did your 25 hours, 24, and Physician 13,		
			No exposure		
	Appreciated and				I do [think managing BD is part of our role], you know. I mean, in
	understood the				conjunction with psychiatry and other support services. It's hard for just us
Facilitators	importance of			х	to do it all alone, you know? I think it's a multidisciplinary treatment, right,
	incorporating BD into				vou know? You need therapists, social workers, psychiatrists, OBs. I mean,
	their role				we could all work together - Physician 1, Exposure to MCPAP for Moms
Theme 2: Participants with expos	ure to MCPAP for Mom	s perceive the	eir patients as willing to be screened and treat	ed for BD by their	obstetric clinicians and are eager to talk about their mental health
conditions.					
	Patients are accepting of			v	It's [screening for BD] overall positive because people [patients] are happy
	BD treatment from OB			х	for the information – Physician 11, Exposure to MCPAP for Moms
					Yeah, there's not this stigma in psych, the psych diagnosis, that feels like
Facilitators	Patients exhibit less				it's less than it was years ago, that people are more open about talking about
	stigma about mental			x	it, though people also say, I want to go through pregnancy on no medication,
	illness and want to talk			~	so they're weighing the risks of not being on meds and having the disease
	about it				versus now the people I think are open to talking - <i>Physician 4, Exposed to</i>
TL		41	D		MCPAP for Moms
Theme 5: Screening is occurring		tnout Access	Program exposure. Without adequate suppor	t, participants repo	ort seeing no point in screening
	Screening feels futile	х	Why screen for something that we can't do		
	because of paucity of		anything about? - Physician 5, No exposure		
	resources				
	Unaware that validated		And there's probably not the simple two		
Barriers	screens exist for BD in	х	questions that you can ask about depression.		
	the perinatal setting		You'd have to ask more than that to even		
			figure it out - Physician 7, No exposure		
	Screening is occurring		[We are not screening for BD] just thinking		
	infrequently in places		about putting it into the workflow - Physician		
	lacking support		8, No exposure		
	Screening is occurring				
	in most or all patients			v	We do it [with every patient] at the suppressed menses visit - Medical
	for BD in places with			x	Assistant 1, Exposed to MCPAP for Moms
	more support				
Facilitators					Before [MCPAP for Moms] this there was always kind of a futility to it
r acutators	Access Programs may				where you're like, well, let's talk about depression. You should go see a
	be a facilitator for			N 7	psychiatrist. There's none available You know, now there's something we
	implementing screening			A	can talk to them about it and then say, and we have this option for you to
	processes				just actually get care instead of both laying it all on the patient - Physician
	L				9, Exposed to MCPAP for Moms
					p, Expose to heel in joi hiding

Table 3.2. Participant assessment on the role of the obstetric professional in identification and treatment of BD

		No Exposure	to MCPAP for Moms	Exposu	re to MCPAP for Moms
Identified barrie	rs/facilitators	Theme?	Illustrative Example		Illustrative Example
Theme 4: Patient	assessment is one of the most challengir	ng parts in add	dressing BD in perinatal patients for all obstetric clinicians, regardless of exposur	e level.	
	Assessment of patients with suspected or diagnosed BD is very difficult	x	I think [bipolar disorder is] a little bit more, at least for me, it's a more scary diagnosis or it had more impact or more difficult thing to treat. Like I feel more comfortable and feel like most of the antidepressant meds would actually help depression and anxiety, but those are not necessarily better for bipolar, well, actually contraindicated, so I feel like I actually have not been screening for it, so I will try and change that - Physician 7 , No exposure	x	Well, ideally is they already have the [bipolar] diagnosis and they're already on the medication, but because again, I'm just an obstetricianHonestly I couldn't tell you if somebody's bipolar one, two, or three and all the other subtleties that go with this Physician 10, Exposed to MCPAP for Moms
	Difficulties in assessment can be exacerbated by existing assumptions, misconceptions, or stigma	х	And there's probably, I'd think there'd be a little bit of a stigma behind [a BD diagnosis] so maybe people don't tell you the truth or they downplay it as just depression - Physician 7, No exposure		
Barriers	Will send patients with suspected or diagnosed BD to higher level of care if unable to adequately assess	x	Okay, so worst case scenario, I have a psych ER. And so, the psych ER will determine if she can be admitted to the main hospital or there's a psychiatric hospital that's five minutes away[worst case scenario] is like if I feel like there is a danger and she's somebody who I cannot like call a friend and see if they can see her. I mean, they can't see her today. So next week. So if I feel like it can't wait, I'll do the psych ER - Physician 3 , No exposure	x	So I mean, in a jam I probably would send the patient to the emergency room Physician 10, Exposed to MCPAP for Moms
	Discomfort with assessment properties of BD screening tool			х	You know, so we have the screening tool [for BD] now, which it's an interesting tool. I feel like a lot of it has to be positive for it to be a positive screen, but in some patients we're, like, there's these things that does not technically rule in that concerns me for bipolar or something else, I don't know, so I guess I'm not super comfortable with it, even though I'm glad we have it – Physician 11, Exposure to MCPAP for Moms
Facilitators	Access Programs have cut down on use of ED for assessment and provided reassurance in assessment strategies			х	Having the support of MCPAP to guide you through [assessment], that's not our specialty, and to be able to talk on the phone with the specific symptoms of the patient is very helpful – Physician 12, Exposure to MCPAP for Moms
Theme 5: With ap	ppropriate support, clinician participants	can be comfe	ortable in treating patients with medications for BD.		
	See patients with diagnosed BD that have stopped their medications	x	I think it is variable. I've worked in three different cities and so kind of environments of different mental health and like plus or minus people that are interested in pregnant and postpartum women and that certainly makes a difference. And absolutely there's providers out there that, like, "Oh, you're pregnant, you can't be on anything." That's it. See you later Physician 6, No exposure	х	Most of the people are told to stop or at least they say they were told to stop, and then you're scrambling to catch up Midwife 1, Exposure to MCPAP for Moms
Barriers	Feel pressure to treat their BD patients with medications and that this is unfair	х	So there are a lot the prescribers that take care of patients while they're not pregnant, and as soon as they become pregnant, they don't talk to them, but they're fired and then they send them to an MFM, and we're like, we don't know how to do it, but we'll figure it out because nobody else will - Physician 6, No exposure	x	I think [we're being expected to make diagnoses and we expect it of ourselves], but I definitely think, I think it's expected by the patients that we're able to manage the, you know, especially when they call their psychiatrist and the psychiatrists say, now it's up to your OB to treat you. Which really gets me. It's unfairWhen you have another physician telling a patient that is, you know, your obstetrical provider should deal with this, that's just frustrating. And it happens a lot in this community - Physician 1 , Exposure to MCPAP for Moms
	Unlikely to prescribe medications for BD	х	And I would never write a prescription for bipolar disorder - Physician 3, No exposure		
	May prescribe medications for BD under specific circumstances, such as refilling a prior prescription	X	[I may prescribe meds for BD] if they're already on it. I feel like it's, that hopefully its working for them and they didn't already have an adverse outcome to it, so then I feel like it's less side effects to worry about or less that they're going to call me about potential side effects. That's my thought process - Physician 8 , No exposure	x	They need some help with their [BD management]. I'll redo [the prescription], reinitiate or renew it and all that, but I won't start - Physician 10, Exposed to MCPAP for Moms
Facilitators	Comfortable treating patients with BD with meds, with support of an Access Program, perinatal psychiatrist, or other specialist	x	And I feel like there's at least, in our, in [state], there are MFMs who are specializing more in mental health. They are taking it upon themselves to do more - Physician 3, No exposure	x	I'm a lot less scared to prescribe medications than I was probably four years ago because I see the benef-, I think the benefit outweighs the risks obviously, so, but I won't start somebody on a bipolar medication if I think they're bipolar. But if they've been on it and I call and I talk to Dr. XX or Dr. YY and we go do the case and they think it's appropriate, then I will happily prescrib it - Physician 1, Exposure to MCPAP for Moms

Table 3.3. Systemic factors reported as contributing to barriers and facilitators to address BD in the obstetric setting

		No Expos	ure to MCPAP for Moms	Exposu	re to MCPAP for Moms
Identified bar	rriers/facilitators	Theme?	Illustrative Example	Theme:	? Illustrative Example
Theme 6: For	mal education about BD in perin	atal patien	ts is lacking. Exposure to continuing education can help		
Barriers	Lack of formal education on BD	Х	I was at a big facility [for residency] that would typically have some champion in psychiatry or perinatal psychiatrist, someone of interest who would probably give a grand rounds or something a year, but I don't know if there was any formal education. It was just kind of, you would learn in clinic that these are medicines that are typically prescribed. Again, they're typically SSRIs that are the ones you feel comfortable with - Physician 2, No exposure	х	I did have, I did have a psych rotation, you know, 15, 20 years ago. You know, like, it was an inpatient psych unit that was completely different than really what I'm dealing with on a daily basis, you know? So you know, hopefully we have more training within our residency education and things like that, but you know, I think there's a lot of system changes that have to occur - Physician 1, Exposure to MCPAP for Moms
	Awareness of the new standards of care for BD	х	We need to do it [screen for BD]. I mean, the Council of Patient Safety has a lot of algorithms and recommendations and they're all based on science, and we've instituted all of them - Physician 3 , No exposure	х	And I've certainly been to enough lectures now where the topic is untreated depression, untreated anxiety causes, here's all the bad things that could
Facilitators	Continuing education have helped to mitigate prior education deficits about the risks of untreated illness and to evolve views on the benefits of pharmacotherapy for BD			x	happen, so it used to be no medications is best and we're going to take people off of their antidepressants. And it's certainly not, we have, I feel like we have a different mentality about that - Physician 4, Exposed to MCPAP for Moms
	ticipants noted that there is an ex ental health training can help to f	-		care abo	und. Access Programs and collaboration with other professionals that have
Barriers	Paucity of psychiatric resources		Psychiatry is what's really bad about the system in terms of my access. Well, I have a numbers problem. There's not enough psychiatrists in the community - Physician 3, No exposure	X	And for many, there's many barriers. Patients not able to call. The therapists not having availability. I mean, it's just there's a paucity of services in this area, so I think a lot of these women just kind of struggle or kind of, you know, they're just sub-optimally controlled, you know? And we try our best, but what can, you know, it's hard when we feel like we don't have a ton of resources - Physician 1, Exposure to MCPAP for Moms
	Psychosocial barriers to care	х	Yeah, so it's access and also [finding] people that are willing to take Medicaid insuranceto try to find a psychiatrist that's willing to see my non-insurance person is going be weeks. Like what are we supposed to do? - Physician 6, No exposure	x	It's just so many psychosocial factors that go into [barriers to care]. And I find there's a lot of trauma in these women and a lot of adverse childhood experiences that they've had that shape their psyche and their mental health and their physical health - Physician 1, Exposure to MCPAP for Moms
Facilitators	Access Programs are a facilitator and mitigate access to care issues			Х	And it's also good to know that in our cases of the patients that are very unstable, is that [MCPAP for Moms] will take them for a face-to-face. So for those, again, that can get there, at least we have that, because without that we don't have anything. So we can get them to Worcester or Boston hopefully and they can get a face-to-face and at least have some ongoing management - Physician 12, Exposure to MCPAP for Moms

		No Exposu	re to MCPAP for Mon	18	Expos	ure to MCPAP for Moms	
Identified barriers/facilitators Theme?			Illustrative Example	Theme?		Illustrative Example	
Theme 8: (neme 8: Coordination of care with outside psychiatric professionals remains a challenge for all participants, regardless of exposure						
	Encountered or tried to work with or refer to ot clinicians that do not wa to treat perinatal patient with BD	ant X	psychiatrists to keep s fear of liability and potential exposures and and we don't want t conscientious objection woman that's goin	n why we can't get some seeing the patients. It's this I fear of pregnancy. And I litigations. So they just stop o do it and we're not, it's to taking care of a pregnant g to be on medications 6, No exposure	X	about a couple patients tha really, they don't call back	tried to outreach [to providers] t I can think of, and you know, it or I think they're, like, oh, they're . - Physician 1, Exposure to
Barriers	There are communication difficulties that specific dealing with patient mental health informati	to X	somebody. It's in the d boxes that you have t [mental health] and su specialized catego impairI think a [information from happening, I probably how they got manage confidence to maybe sta I would be more comfo	en you request records from ocument and there's special o check that, like HIV, and ubstance abuse are kind of a ry of things, so that does lso if I got more of the the records] of what is would learn over time, this is and so I would boost my ep it up a little bit and maybe rtable in sort of a little more Physician 6, No exposure			

Table 3.3. Systemic factors reported as contributing to barriers and facilitators to address BD in the obstetric setting

Table 3.4. Participant-identified recommendations for integrating the treatment of BD into the obstetric setting

	No Exposure	to MCPAP for Moms	Exposure to	MCPAP for Moms
Recommendation	Theme?	Illustrative Example	Theme?	Illustrative Example
Recommendation 1: Obstetric professional co	mfort and com	petency in managing perinatal BD may be increased with	educational	efforts and easily accessible resources
Emphasis on educating trainees	х	She had the psychiatric nurse practitioner, so having someone of relevance educating the residents - Physician 3, No exposure		
Education specific to the steps along the mental health care pathway	х	Tell us how. Tell us how and how much time it takes - Physician 8, No exposure	Х	I think it'd be helpful to have, like, the recommendation of how frequently [to follow-up with patients with BD] because sometimes it does feel like we're prescribing that medication and then they disappear into the void Physician 9, Exposed to MCPAP for Moms
Help on distinguishing BD from other mental health conditions	х	Another thing that I feel like with depression, I'm a little bit more comfortable making that call, but with something above and beyond that, like a psychotic disorder or a bipolar, I kind of feel like my distinguishing abilities as an MFM is less - Physician 6, No exposure	х	I guess I also worry sometimes that, is there certain things that can be misdiagnosed as bipolar? In thinking of other medical scenarios, it's not only enough to know how something presents, but what are the things that can fool you and make you think it's this, but it's really something else – Physician 14, Exposed to MCPAP for Moms
More information to understand the risk/benefit profile of BD meds and to recognize their side effects	х	If I had a list of specific side effects that I needed to know about and I put that in their problem list and I read it every time they came in, I would probably be okay with that - Physician 5, No exposure	x	Because we are more comfortable with the SSRIs, it'd be nice to have the review on the [BD] meds, on the current meds So sure, and then for some of the counseling and, you know, maternal fetal medicine has their little blurb that they do for lithium and for different meds then whether or not to do an echo or whatever, but it'd be nice to sort of have a review - Physician 4, Exposed to MCPAP for Moms
Emphasis on destigmatizing mental health conditions for clinicians and patients	х	And is there a way to like soften the term bipolar. Like what if the patient says, my doctor just called me crazy and I'm not going to go back and see her, then we've lost them. So how to talk to the patient about it? - Physician 7, No exposure		
Use of Grand Rounds and other lecture series as a venue for education	Х	I mean, get some more speakers out there. I mean, I would have speakers when I'm on grand rounds - Physician 3, No exposure	Х	Yeah, just [a series of] rotating topics, because I'd probably need to relearn these things every year, so every, you know, few months a little quick update or – Physician 11, Exposure to MCPAP for Moms
Creation of more online content and education	Х	Some video content I think would be helpful that people just watch in their spare time - Physician 2, No exposure		
Circulation of more treatment algorithms and clinical decision-making tools	x	I like one-pagers. A front and a back. Something that I can have on my desk or have in my frequently referenced pieces of paper that I just say, all right, hey, did I ask this question or this is my next move, something like that. So a one-pager - Physician 7, No exposure	X	If we had a protocol we could follow or something where you can say, like, OK, if we're gonna start someone on Risperdal like, we're gonna follow up in three months and then we're gonna do the A1csomething like that - Physician 9, Exposed to MCPAP for Moms
Outreach to other clinicians around preventative care			х	I know we're talking from the OB side, but I think also on the psychiatry side, kind of like spreading the word [about not stopping meds]. Like at least, you know, think twice before you [stop them] – Physician 14, Exposed to MCPAP for Moms

Table 3.4. Participant-identified recommendations for integrating the treatment of BD into the obstetric setting

	No Exposi	ire to MCPAP for Moms	Exposure	to MCPAP for Moms
Recommendation	Theme?	Illustrative Example	Theme?	Illustrative Example
Recommendation 2: Incorporation of the manageme	ent of BD in	the obstetric setting may be further facilitated by recommending effic	ient ways t	o integrate practices into existing workflows
Include discussion of BD into appointments with fewer required tasks	х	We just kind of like talk about [perinatal depression] at a certain appointment I think, like maybe an appointment where you don't have a lot going on - Physician 7, No exposure		
Leverage other professionals in the OB practice to assist	х	I work in a particularly resource-poor setting and lots of people are doing lots of things, but what I really learned over the years is leveraging my health care assistants to do a lot for me, and because they are all bilingual alsoto give patients the info and just explain that Dr wants you to do X and she will be with you afterwards, and that's at least a couple of minutes that I don't need to do that piece of it, so I think that's where I think I would be interested in some assistance - Physician 8, No exposure		
Integration of BD screeners and reminders into the Electronic Medical Record (EMR/HER)	x	But I think your comment about EHR is really important because I think sometimes, particularly when we share about the record with internists and family that we don't remember to put our OB diagnoses in there so everyone can see and vice versa, so I think it's really important for us to put postpartum depression on that shared list, even though the postpartum period may be over, that's still a flag for the internist who sees them. Maybe I should really talk to that lady about what she's doing now. I think we don't do a good job with our problem list - Physician 8, No exposure		
Use of patient registries in the practice to help with follow-up			х	Following up with patients, I think [having a patient registry] where we keep track of patients so closely, I think other practices could benefit from doing the same. I think that's really helpful – Medical Assistant 2, Exposure to MCPAP for Moms
Recommendation 3: Employment of integrated care	models and	I other innovative care delivery methods for patients and babies		
Embedded psychiatric professionals into OB practices	x	I will say that what has totally changed my practice in the last 12 months is our health center organization has undergone a pilot projection, which we are continuing with sort of embedding psychiatric social workers in every one of our sites. So I now have the ability to talk to woman who is distraught and has other social stressors and clearly probably a diagnosis, who I can literally say, "Would you like to talk to [social worker] today?" And [social worker] can come over and talk to her - Physician 8, No exposure		
Use of Perinatal Psychiatry Access Programs or other consultative professionals with mental health expertise	x	We have OB Med so that's a different specialty that has perhaps a little comfort in the behavioral stages, so I mean, they're not psychiatrists, but it's a specialty of internists who have done some intake for pregnancy woman with medical issues including behavioral health - Physician 8, No exposure	х	And [having access to MCPAP for Moms has] been huge to have that as a resource and referral options, so sometimes she'll take time to set someone up with therapy, other times she just works with our social worker or gets them set up with another therapist or other needs. And that's amazing. Every practice should have that – Physician 11, Exposure to MCPAP for Moms
Leveraging telemedicine and direct patient care over telemedicine	х	One thing that might be nice for you and for anybody else would be like, I don't know how comfortable I feel, like psych is doing more with tele medicine, but that would be essentially your visit, but you don't have to travel - Physician 7, No exposure	х	Maybe telemedicine, like, you know, I think that could really work in a psych setting, you know for a psychiatric issue, you know, with technology today and things. You could do that in the hospital. We could do that here - Physician 1, Exposure to MCPAP for Moms
Inclusion of more comprehensive assessment strategies			х	l think more trauma-informed approaches would be helpful other places – Physician 11, Exposure to MCPAP for Moms

Table 3.5: Associations with themes by exposure status, based on the number of	of times the themes were	coded	
Theme	All participants	No exposure	MCPAP for Moms exposure
		0⁄0 ^a	
Formal education about bipolar disorder in perinatal patients is lacking. Exposure	9.0	8.7	9.3
to continuing education can help			
Screening is occurring sporadically in places without Access Program exposure	9.0	10.6	7.2
Without adequate support, participants report seeing no point in screening			
Patient assessment is one of the most challenging parts in addressing bipolar			
disorder in perinatal patients for all obstetric clinicians, regardless of exposure	8.0	3.9	12.4
level*			
Clinician participants can be comfortable in treating patients with medications for	19.4	14.4	24.7
bipolar disorder with the appropriate support		17.7	27.7
All participants noted that there is an extreme paucity of mental health clinicians			
nationwide, and that barriers to care abound. Access Programs and collaboration	13.4	15.4	11.3
with other professionals that have specialized mental health training can help to fil	15	15	11
some of these gaps			
Participants with adequate support see addressing perinatal BD as an importan	2.0	1.9	2.1
and valuable part of their role as obstetric professionals.	2.0	1.9	Ζ.
Participants with exposure to Access Programs perceive their patients as willing to			
be screened and treated for BD by their obstetric clinicians and are eager to tall	3.0	0	6.2
about their mental health conditions*			
Coordination of care with outside psychiatric professionals remains a challenge for		5.9	
all participants. regardless of exposure	6.0	5.8	6.2
Facilitators***	28.4	15.4	42.3
Barriers	41.3	45.2	37.1
Recommendations**	30.4	39.4	20.
Clinician comfort and competency in managing perinatal BD may be increased		1	
with educational efforts and easily accessible resources	16.9	20.2	13.4
Incorporation of the management of BD in the obstetric setting may be furthe			
facilitated by recommending efficient ways to integrate practices into existing		8.7	4.
workflows	6.5	0.7	4.
Employment of integrated care models and other innovative care delivery methods			
for patients and babies*	6.0	9.6	2.

Aim 3

Table 4.1: Operationalization of study e	xposure and outcome variables of MCPAP for Moms utilization	
Conceptualized domain	Specific MCPAP for Moms data for measurement	Hypotheses
Stu	dy exposures, to suggest utilization of the MCPAP for Moms progr	am
Utilization of any encounter type	<u>Count</u> of any encounter type in MCPAP for Moms (# encounters with MCPAP for Moms/year)	Exposure will increase treatment rates, as utilization should be educational
Utilization of phone consultations with calling clinician	Count of only those in which the encounter type was a phone consultation with a calling clinician. In these encounters, a consulting psychiatrist provides recommendations to the calling clinician to help them provide direct patient care (# phone consultations/year)	Exposure will increase treatment rates, as phone consults are a tailored educational experience for the calling clinician and utilization should be educational
Utilization of face-to-face	<u>Count</u> of only those in which the encounter type was a one-time face-to-face consultation with a patient. This is followed by a discussion between the consulting psychiatrist and the calling clinician about the patient, allowing them to compare assessments and for the psychiatrist to provide specific recommendations about clinical care. (# face-to-face consultations/year)	Exposure will increase treatment rates, as phone consults are a tailored educational experience for the calling clinician and utilization should be educational
Utilization of resource and referral encounters	<u>Count</u> of those in which the encounter type involves resources and referrals only. In these encounters, a resource and referral specialist will make recommendations to the calling clinician. (# resource and referral encounters/year)	treatment rates. This encounter involves a provision of resources, rather than education and subsequent clinician experience in providing direct patient care
Study outcomes, to suggest increased	treatment rates by the calling clinician and increased complexity of conditions	treatments for perinatal mental health
	Count of encounters annually that end with the calling clinician resuming treatment	Increasing count \rightarrow increasing treatment rates
more frequency and complexity		If counts of depression treatment \leq bipolar disorder \rightarrow increasing treatment complexity If counts of depression treatment $>$ bipolar disorder \rightarrow no change in treatment complexity

Aim 3: Details about regressions

Sample: calling clinicians that interacted with the MCPAP for Moms program

- Characteristics measured at first encounter and considered time invariant

Models: longitudinal negative binomial models were used to estimate Incidence Rate Ratios (IRR)

- chosen over Poisson because evidence of over-dispersion
- Included clinicians that can prescribe medications only (physicians, nurse practitioners, physician assistants), as the treatment outcomes often refer to prescription of pharmacological therapies.

Model building: univariate associations of covariates & outcomes examined first, using 10% rule with each outcome & literature

- Only calling clinician location in a rural community (yes/no) was included in the final, adjusted models
- Given that healthcare utilization changes are associated w/ COVID-19, sensitivity analyses were conducted in which the study time period ended one year earlier (June 2019)

Data field	Definition	Code options
ENCOUNTERID	Label identifying encounter date and provider	
MEMBERID	De-identified record ID	
DATEOFSERVICE	Date of encounter	
PRACTICEPROVIDERID	Provider ID	
PROVIDER_NAME	Provider that initiated encounter's name	
FKPROVIDERTYPE	Type of Provider	Pediatrician; Family Physician; Physician Asst; BH Clinician; BH Clinician/Care manager; PCMH Care Coordinator; Internal Medicine Physician; Nurse Practitioner; Obstetrician; Midwife; Psychiatrist; Other RN/LPN; Other (<i>specify</i>)
PRACTICEID	Practice ID	
PRACTICENAME	Practice that provider that initiated encounter belongs to	
ΑCΤΙVITY	Nature of the encounter	BH network mgmt., Case conference, Case supervision, CME, Documentation only, Email, Face-to-Face Follow up, Face-to-Face In-Person, Face-to-Face No-show, Face-to-Face Phone, Face-to-Face Same day, Face-to-Face Video, Non Pt specific consultation, On the Fly consult, Phone f/u no connection, Phone other, Phone provider, Phone provider follow up, Phone to Family/Patient, Practice engagement, R&R - Follow up, R&R - outreach to patient, R&R - Resources to provider, SUD Training
DXNAME	Diagnoses related to encounter	Choose all that apply: Major Depressive Disorder; Persistent Depressive Disorder (Dysthymia); Unspecified Depressive Disorder; Substance/Medication Induced Depressive Disorder; Major Depression with Psychotic Features; Bipolar I; Bipolar II; Unspecified Bipolar and Related Disorders; Bipolar I with psychotic features; Substance/Medication Induced Bipolar and Related Disorders; Borderline Personality Disorder; Generalized Anxiety Disorder; Panic Disorder; Unspecified Anxiety Disorder; Schizophrenia; Schizoaffective Disorder; Unspecified Psychotic Disorder; OCD; Adjustment Disorder; PTSD; Unspecified Trauma/Stress related; ADHD; Complicated Grief Disorder; Eating Disorder; Other (<i>specify</i>); Deferred Diagnosis; Not Applicable
DXSUDNAME	SUD diagnoses related to encounter	<u>Choose all that apply:</u> Cocaine use disorder; Alcohol use disorder; Cannabis use disorder; Opioid use disorder; Benzodiazepine use disorder; Tobacco use disorder; Amphetamine use disorder; Use denied; Use not discussed; Other use disorder
OUTCOME	Outcome after encounter	<u>Choose all that apply:</u> Back to Provider; Face to Face visit; Refer to an existing psychiatrist; Refer to a new psychiatrist; Refer to partial hospital; Bridge treatment with calling provider; Refer to psychiatric emergency services; Refer to mobile crisis services; Refer to support group; Refer to outpatient therapist; Refer to Parent/Infant therapy; Refer to psychotherapy group; R&R - Resources to Provider; R&R - Outreach to patient; None
CONTACTREASON	Reason for the encounter initiation	Choose all that apply: Lactation question(s); Risk/benefits of med use in pregnancy; Positive screen; Medication question(s); Preconception question(s); Diagnostic question(s); Resources - Community access; Safety concerns; Screening tool question; Risks of substance use; Engagement in care COVID-19; Trauma exposure; Race/Racial discrimination; Mental health stigma; LGBTQ needs; Other (<i>specify</i>); Non member specific
MEDICATION	Medications recommend from the encounter/consultation	Choose all that apply: Antidepressants – SSRI; Antidepressants – SNRI; Antidepressant – Tricyclic; Antidepressants – other; Lithium; Lamictal; Gabapentin; Mood stabilizer – other; Haldol; Perphenazine; Atypical antipsychotic; Typical Antipsychotic – other; Benzodiazepine; Other sleep/anxiety agent; Stimulant; Naltrexone; Buprenorphine; Methadone; Other (<i>specify</i>); No meds after encounter
INTMEDICATIONACTIVITYIDFK	Activities related to the medication recommended from the encounter/consultation (numerical code)	Choose all that apply: Refer med treatment; Start first meds; Increase meds; Decrease meds; Add meds; Change meds;
NAME	Activities related to the medication recommended from the encounter/consultation (corresponding text)	No meds before encounter; Non patient specific encounter; Taper off meds; No change
MEASURE_CODE	Other related measure that was captured during the encounter (numerical code)	Choose all that apply: Patient status; EPDS score; PHQ-9 score; Self harm question
M4M_MEASURE_NAME	Other related measure that was captured during encounter (corresponding text)	5- MDQ
M4M_MEASURE_VALUE	Response/outcome for measure (<i>above</i>) dependent upon which measure code/M4M_Measure_Name selected	Choices for Measure code = 1- Patient status (choose 1): 1st trimester; 2nd trimester; 3rd trimester; Postpartum lactating; Postpartum not lactating; Postpartum lactation unknown; Post adoption; Father; Preconception; Perinatal loss Choices for Measure code = 2- EPDS score (choose 1): 0-8; 9-12; 13-18; >=19; N/A Choices for Measure code = 3- PHQ-9 score (choose 1): 0-9; 10-14; 15-19; >=20; N/A Choices for Measure code = 4- self harm question (choose 1): 0; 1; 2; 3; 4; N/A Choices for Measure code = 5- MDQ (choose 1): Positive; Negative; N/A

	All calling clinicians
Characteristic	(n = 1,006)
	(n,%)
rofessional credentials	
Physician	583 (59.9)
Midwife	199 (20.4)
Nurse Practitioner/ Physician Assistant	180 (18.5)
Other ^a	12 (1.2)
linician specialty/discipline	
Obstetrics/Gynecology	753 (76.4)
Family Medicine	84 (8.5)
Internal Medicine	24 (2.4)
Psychiatry	94 (9.5)
Pediatrics	31 (3.1)
egion of Massachusetts ^b	
Boston-area	182 (22.1)
Central	191 (23.2)
Western	174 (21.1)
Metro-west	114 (13.9)
Southeast	107 (13.0)
Northeast	51 (6.2)
Cape and the Islands	4 (0.5)
verage number clinicians in practice	
1-5 Clinicians	50 (6.8)
6-10 Clinicians	111 (15.1)
11-20 Clinicians	189 (25.8)
21-50 Clinicians	293 (39.9)
51+ Clinicians	91 (12.4)
verage # annual practice births	
Up to 100	35 (5.6)
101-500	229 (36.5)
501-1000	220 (35.0)
1000+	144 (22.9)
Clinician in rural setting	20 (2.5)
Aedian income of community in which obstetric practice is located	
< \$40,000	94 (13.0)
\$41-50,000	179 (24.8)
\$51-65,000	210 (29.1)
\$65-100,000	137 (19.0)
\$100,000+	101 (14.0)
verage # annual encounters (mean, SD)	
Year 1 (7/2014 – 6/2015)	1.2 (5.9)
Year 2 (7/2015 – 6/2016)	2.3 (6.4)
Year 3 (7/2016 – 6/2017)	2.5 (6.5)
Year 4 (7/2017 – 6/2018)	2.8 (7.6)
Year 5 (7/2018 – 6/2019)	3.2 (7.9)
Year 6 (7/2019 – 6/2020)	2.7 (6.3)

Primary analysis resul	lts - associa	ation of repeated	l encounters	(by type) on "c	linician trea	ts" at encounter	
conclusion, by diagnosis	5						
	Any diagnosis		Unipolar dep	pressive disorders	Bipolar-spectrum disorders		
	<i>IRR</i> ^a	95% CI ^b	<i>IRR^a</i>	95% CI ^b	IRR ^a	95% CI ^b	
		Any e	encounter type	9			
Exposure to any	1.07	1.06 to 1.07	1.06	1.06 to 1.07	1.07	1.06 to 1.08	
encounter type	1.07	1.00 to 1.07	1.00	1.00 to 1.07	1.07		
Time	0.94	0.91 to 0.97	0.88	0.85 to 0.92	1.10	1.02 to 1.19	
Rural community	3.58	2.17 to 5.90	3.09	1.78 to 5.36	6.32	2.33 to 17.13	
		Phone consultati	ons with callir	ng clinicians			
Exposure to phone							
consultations with	1.30	1.28 to 1.33	1.31	1.28 to 1.34	1.25	1.20 to 1.29	
calling clinicians							
Time	0.99	0.96 to 1.02	0.94	0.91 to 0.97	1.12	1.04 to 1.21	
Rural community	1.50	1.04 to 2.16	1.23	0.77 to 1.85	3.28	1.46 to 7.36	
		Face-to-face as	sessments wit	h patients			
Exposure to face-to-							
face assessments with	1.70	1.60 to 1.81	1.66	1.53 to 1.79	2.12	1.86 to 2.41	
patients							
Time	0.90	0.86 to 0.93	0.86	0.82 to 0.89	1.00	0.93 to 1.08	
Rural community	2.09	1.21 to 3.62	1.68	0.91 to 3.07	2.86	1.18 to 6.94	
		Resource an	d referral enc	ounters			
Exposure to resource							
and referral encounter	1.05	1.05 to 1.06	1.06	1.05 to 1.07	1.07	1.05 to 1.09	
type							
Time	0.93	0.90 to 0.96	0.88	0.84 to 0.91	1.10	1.01 to 1.19	
Rural community	3.89	2.17 to 6.95	3.54	1.91 to 6.57	7.23	2.47 to 21.15	

Sensitivity analysis re	sults - assoc	iation of repeate	ed encounters	(by type) on "	clinician trea	ts" at encounter	
conclusion, by diagnosi	is, excluding t	the dates of the C	OVID-19 pan	demic			
	Any diagnosis		Unipolar dep	ressive disorders	Bipolar-spectrum disorders		
	<i>IRR</i> ^a	95% CI ^b	<i>IRR^a</i>	95% CI ^b	IRR ^a	95% CI ^b	
		Any e	encounter type				
Exposure to any	1.07	1.06 to 1.08	1.07	1.06 to 1.08	1.07	1.06 to 1.09	
encounter type	1.07	1.00 to 1.00	1.07	1.00 to 1.00	1.07	1.00 to 1.09	
Time	0.93	0.89 to 0.96	0.87	0.83 to 0.92	1.19	1.08 to 1.31	
Rural community	3.18	1.92 to 5.27	2.64	1.45 to 4.81	5.33	1.96 to 14.50	
		Phone consultati	ons with callin	ng clinicians			
Exposure to phone							
consultations with	1.31	1.28 to 1.33	1.32	1.29 to 1.36	1.26	1.21 to 1.32	
calling clinicians							
Time	1.03	0.99 to 1.07	0.98	0.93 to 1.02	1.30	1.17 to 1.43	
Rural community	1.64	1.13 to 2.39	1.30	0.79 to 2.16	3.02	1.36 to 6.73	
		Face-to-face as	sessments wit	h patients			
Exposure to face-to-							
face assessments with	1.63	1.52 to 1.75	1.61	1.48 to 1.76	2.10	1.80 to 2.44	
patients							
Time	0.91	0.87 to 0.96	0.87	0.82 to 0.91	1.11	0.997 to 1.23	
Rural community	2.01	1.15 to 3.51	1.58	0.84 to 2.98	2.56	1.04 to 6.34	
		Resource an	d referral enco	ounters			
Exposure to resource							
and referral encounter	1.07	1.06 to 1.08	1.07	1.05 to 1.08	1.07	1.05 to 1.10	
type							
Time	0.92	0.88 to 0.95	0.86	0.81 to 0.90	1.18	1.07 to 1.31	
Rural community	3.75	2.11 to 6.66	3.09	1.59 to 6.00	6.72	2.30 to 19.69	

Aim 3: Details about GBTM

- The majority of calling clinicians enrolled during the first two years of the program, we examined a subset of clinicians that enrolled in the first calendar year (July 2014 July 2015, n=362) for this sub-analysis, to reduce missing data across time points.
 - A series of zero-inflated Poisson models were fitted to estimate clinician trajectory groups, based on total count of any encounter with the program annually.
 - Models were evaluated with a range of two to six subgroups and evaluated for model fit. This was done by incrementally increasing each model by one subgroup and evaluating model fit statistics (BIC, AIC) as well as graphical display.
 - Once the number of sub-groups was determined, the order of the polynomial for each group of the number of encounters and the excessive zeros was varied from linear to quadratic and evaluated for model fit, using the same methods as stated above.
 - After choosing the final model, we assigned each clinician into the trajectory group with the highest posterior probability.
 - Descriptive labels were assigned for ease of reference based on trajectory shape. Using the final sub-groups for each clinician, we ascertained group prevalence, associated characteristics, and associated outcomes

Subgroup # (order)		Polynomial (iorder)				Sample size BIC	BIC	AIC						
0	0					0	0					-3933.11	-3939.10	-3923.3
0	0	0				0	0	0				-3532.24	-3541.83	-3516.0
0	0	1				0	0	0				-3534.74	-3545.53	-3517.
0	0	1				0	0	1				-3537.15	-3549.14	-3517.
0	0	1				0	0	-1				-3563.28	-3572.87	-3547.
0	1	1				0	0	0				-3537.35	-3549.34	-3517.
0	1	1				0	0	1				-3539.75	-3552.94	-3518.
0	1	1				0	1	1				-3540.81	-3555.20	-3517.
0	1	1				0	0	0				-3537.35	-3549.34	-3517
0	1	1				0	-1	-1				-3602.09	-3611.68	-3586
0	1	1				0	0	-1				-3565.89	-3576.68	-3548
0	1	2				0	0	0				-3537.78	-3550.97	-3516
0	1	2				0	0	1				-3540.18	-3554.57	-3516
0	1	2				0	1	1				-3541.24	-3556.83	-3515
0	1	2				1	1	1				-3544.17	-3560.95	-3516
0	1	2				0	0	-1				-3566.02	-3578.01	-3546
0	1	2				0	-1	-1				-3602.22	-3613.01	-3584
0	0	2				0	0	0				-3535.18	-3547.17	-3515
0	0	2				1	1	1				-3542.44	-3558.02	-3517
0	0	2				0	0	1				-3537.58	-3550.77	-3516
0	0	2				0	0	-1				-3563.41	-3574.20	-3545
1	1	2				0	0	0				-3540.32	-3554.71	-3516
1	1	2				0	0	1				-3542.72	-3558.31	-3517
1	1	2				0	0	-1				-3568.56	-3581.75	-3547
1	1	2				1	1	1				-3547.11	-3565.10	-3517
2	2	2				0	0	0				-3542.04	-3558.83	-3514
0	0	0	0			0	0	0	0			-3490.29	-3477.10	-3455
0	0	0	0	0		0	0	0	0	0		-3445.87	-3462.66	-3418
0	0	0	0	0	0	0	0	0	0	0	0	-3461.05	-3440.67	-3407

Characteristic	Low and stable utilizers (n=289)	Moderate and stable utilizers (n=59)	High and increasing utilizers (n=14)		
	(11-209)	(11-33)	(II-14)		
Professional credentials*					
Physician	243 (77.9)	55 (17.6)	14 (4.5)		
NP/PA	45 (93.8)	3 (6.3)	0		
Specialty/discipline***					
Obstetrics/Gynecology	224 (81.5)	48 (17.5)	3 (1.1)		
Family Medicine	49 (92.5)	2 (3.8)	2 (3.8)		
Internal Medicine	2 (33.3)	2 (33.3)	2 (33.3)		
Psychiatry	4 (33.3)	3 (25.0)	2 (41.7)		
Pediatrics	4 (44.4)	3 (33.3)	2 (22.2)		
Year of enrollment***					
2014	156 (72.6)	45 (20.9)	14 (6.5)		
2015	133 (90.5)	14 (9.5)	0		
Region of Massachusetts***					
Boston-area	58 (89.2)	7 (10.8)	0		
Central	115 (78.2)	26 (17.7)	6 (4.1)		
Western	71 (81.6)	15 (17.2)	1 (1.2)		
Metro-west	13 (65.0)	2 (10.0)	5 (25.0)		
Southeast	10 (71.4)	3 (21.4)	1 (7.1)		
Northeast	8 (57.1)	5 (35.7)	1 (7.1)		
Average # annual encounters (mean,	, <i>i</i>		\$ <i>1</i>		
SD)					
Year 1 (7/2014 – 6/2015)	3.1 (3.2)	10.6 (9.1)	26.6 (28.8)		
Year 2 (7/2015 – 6/2016)	3.8 (4.1)	11.6 (10.0)	30.2 (16.9)		
Year 3 (7/2016 – 6/2017)	3.9 (4.3)	11.4 (11.9)	22.9 (12.5)		
Year 4 (7/2017 – 6/2018)	3.7 (3.6)	11.9 (15.6)	28.4 (21.8)		
Year 5 (7/2018 – 6/2019)	4.4 (4.6)	14.3 (18.1)	28.5 (20.7)		
Year 6 (7/2019 – 6/2020)	4.3 (4.1)	11.6 (15.1)	25.1 (17.2)		
Outcome comparisons ^a					
<i>Clinician treats</i>	Reference	IRR = 2.8 [2.3 to 3.3]	IRR = 11.3 [5.4 to 23.8]		
Clinician treats, unipolar depressive					
diagnoses	Reference	IRR = 3.0 [2.5 to 3.7]	IRR = 11.3 [5.0 to 25.2]		
Clinician treats, bipolar-spectrum diagnoses	Reference	IRR = 1.8 [1.3 to 2.6]	IRR = 13.5 [4.2 – 43.2]		